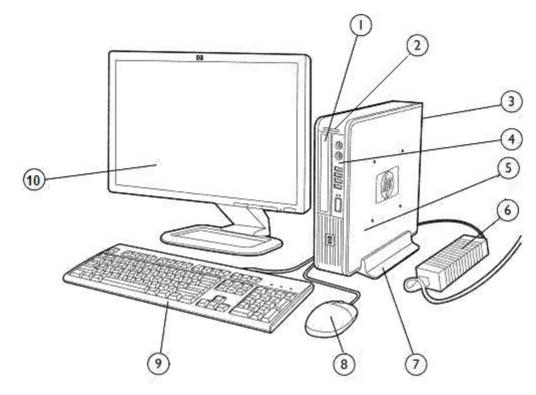

Overview



HP Compaq 8000 Elite Ultra Slim Desktop Business PC

- 1 Optical Disc Drive
- 2 Secure Digital (SD) Card Reader
- 3 Rear I/O includes (6) USB 2.0 ports, DisplayPort and VGA video interfaces, PS/2 mouse and keyboard ports, RJ-45 network interface, audio in/out jack
- 4 Front I/O includes (4) USB 2.0 ports, dedicated headphone output, and a microphone/headphone jack
- 5 2.5" internal hard disk drive bay
- 6 135W 87% efficient external Power Adapter
- 7 HP USDT Tower Stand (sold separately)
- 8 HP Optical Mouse
- 9 HP Keyboard
- 10 HP Monitor (sold separately)

Overview



- 1 Rear I/O includes (6) USB 2.0 ports, serial port, PS/2 mouse and keyboard ports, RJ-45 network interface, DisplayPort and VGA video interfaces, and audio in/out jacks
- 2 Low profile expansion slots include (1) PCI slot, (2) PCI Express x1 slots and (1) PCI Express x16 graphics slot
- 3 Front I/O includes (4) USB 2.0 ports, dedicated headphone output, and a microphone/headphone jack
- 4 HP Optical Mouse
- 5 HP Keyboard
- 6 3.5" external drive bay supporting a media card reader or a secondary hard disk drive
- 7 5.25" external drive bay supporting an optical disk drive
- 8 3.5" internal drive bay supporting primary hard disk drive
- 9 240W standard or 89% high efficiency Power Supply
- 10 HP Monitor (sold separately)

Overview

QuickSpecs

HP Compaq 8000 Elite Convertible Minitower Business PC

- 1 (3) 5.25" external drive bays supporting optical disk drives, removable hard disk drives, or the HP Media Card Reader
- 2 320W standard or 89% high efficiency Power Supply
- 3 Rear I/O includes (6) USB 2.0 ports, serial port, PS/2 mouse and keyboard ports, RJ-45 network interface, DisplayPort and VGA video interfaces, and audio in/out jacks
- 4 Front I/O includes (4) USB 2.0 ports, dedicated headphone output, and a microphone/headphone jack
- 5 (3) 3.5" internal drive bays supporting multiple hard disk drives
- 6 Full height expansion slots include (3) full-length PCI slots, (1) PCI Express x1 slot, and (2) full-length PCI Express x16 graphics slots

NOTE: Second PCIe x16 slot has x4 connectivity.

- 7 HP Optical Mouse
- 8 HP Keyboard
- 9 HP Monitor (sold separately)

Overview

At A Glance

- Designed for long-term deployment within corporate, enterprise, public sector and mid-market commercial organizations
- Choice of three professional chassis form factors to accommodate any desired mix between expandability and size
- BIOS developed and engineered by HP for better security, manageability and software image stability
- Intel[®] Q45 Express chipset featuring integrated GMA 4500 integrated graphics
- DDR3 Synchronous Dynamic Random Access Memory (SDRAM)
- Intel[®] Core[™] 2 Processor with vPro[™] Technology (requires select processors)
- Supports industry standard management protocols including Intel Standard Manageability and DASH 1.1 (via optional Broadcom NIC card)
- Integrated dual independent monitor support via both a VGA and DisplayPort video interface
- Standard efficiency or 89% high efficiency energy saving power supplies available on the CMT and SFF models
- 87% efficient energy saving external power adapter standard with USDT models
- ENERGY STAR qualified models available (dependent upon the desired configuration)
- CMT and SFF models can be configured with multiple hard disk drives in a RAID array
- Guaranteed lengthy purchase lifecycles and image stability
- Software image fully compatible across all models and form factors
- Created using industry leading Design for Environment standards
- Selected configurations with global availability easily set up and ordered through HP.com Business to Business portals (http://h10019.www1.hp.com/business-site/index.html)
- Tailored HP Factory Express deployment and lifecycle services available (http://h71028.www7.hp.com/enterprise/cache/97688-0-0-225-121.aspx)
- Protected by HP Services, including standard warranties up to 5-5-5 (terms and conditions vary by country; certain restriction and exclusions apply)
- Tool-less serviceability features for easier upgrades and repairs

Standard Features and Configurable Components (availability may vary by country)

Operating Systems

Preinstalled	Genuine Windows 7 Home Basic Edition (32-bit) ² Genuine Windows 7 Home Premium Edition (32-bit or 64-bit) ² Genuine Windows 7 Professional Edition (32-bit or 64-bit) ² FreeDOS
Supported	Genuine Windows Vista Enterprise Edition ¹ Genuine Windows Vista Business (32-bit) ¹ Genuine Windows Vista Home Basic ¹ Genuine Windows 7 Enterprise Edition ² Genuine Windows 7 Ultimate Edition ²
Certified	Novell SUSE Linux Enterprise Desktop 11 [†] Red Hat Enterprise Linux 64 ^{††}

¹ Certain Windows Vista product features require advanced or additional hardware. See www.microsoft.com/windowsvista/getready/hardwarereqs.mspx and www.microsoft.com/windowsvista/getready/capable.mspx for details. Windows Vista Upgrade Advisor can help you determine which features of Windows Vista will run on your computer. To download the tool, visit: www.windowsvista.com/upgradeadvisor

² System may require upgraded and/or separately purchased hardware and/or a DVD drive to install the Windows 7 software and take full advantage of Windows 7 functionality. See http://www.microsoft.com/windows/windows-7/ for details.

[†] The following features are not supported by Novell SUSE Linux Enterprise Desktop:

- HP 22-in-1 Media Card Reader with PCI Card
- DisplayPort
- HP ProtectTools
- SATA Blu-ray Writer playback of commercial movies
- Intel Gigabit CT Desktop NIC
- Broadcom NetXtreme Gigabit Ethernet PCIe NIC Plus Card
- HP ADD2 SDVO PCIe DVI-D adapter
- 2nd serial port adapter (including low profile)
- Power Management features (US ENERGY STAR)

^{††} The following features are not supported by Red Hat Enterprise Linux 64:

- HP 22-in-1 Media Card Reader with PCI Card
- Integrated 1.2 TPM Embedded Security Chip
- Intel Gigabit CT Desktop NIC
- Broadcom NetXtreme Gigabit Ethernet PCIe NIC Plus Card (DASH functionality)
- LSI PCEe x1 Hi-Speed 56K International SoftModem
- HP ADD2 SDVO PCIe DVI-D adapter
- HP FireWire / IEEE 1394 PCI Card (full height and low profile)
- 2nd serial port adapter (including low profile)
- HP Wireless 802.11b/g/n PCIe x1 Card
- HP USB Smartcard Keyboard
- Power Management features (US ENERGY STAR)
- SATA Blu-ray Writer
- Broadcom NetXtreme Gigabit Ethernet Plus (DASH 1.1) PCIe NIC Card
- ATI Radeon HD 4550 Dual Head PCIe x16 Graphics Card
- ATI Radeon HD 4650 (1 GB DH) PCIe x16 Graphics Card
- NVIDIA GeForce 310 DP PCIe x16 Graphics Card
- Nvidia Quadro NVS 290 Graphics Card
- NVIDIA Quadro NVS 295 (256MB DH) PCIe x16 Graphics Card

Standard Features and Configurable Components (availability may vary by country)

Value Added Software (included with all models; not included when configured with FreeDOS)

HP ProtectTools Security Suite HP Software Management Agent Computrace for Desktops agent (optional) HP Insight Diagnostics PDF Complete

Value Added Software (included with select models; not included when configured with FreeDOS)

Computer Setup Utility Antivirus software* Roxio Creator Business HP Power Manager HP Total Care Advisor Microsoft Office 2010 preloaded (purchase of a Product Key required to activate a full Office 2010 suite)** Firefox HP Virtual Browser Corel WinDVD

* May be Norton or McAfee antivirus software. First 60 days included. Subscription required for live updates thereafter. Internet access required.

** Microsoft Office 2010 Preloaded includes reduced functionality versions of Word and Excel. Purchase of Product Key required to activate full Office 2010 suite available at participating resellers/retailers and http://www.office.com.

HP Client Management Solutions (available for free download from the Internet)

http://www.hp.com/go/easydeploy)

HP Client Automation Starter* HP SoftPaq Download Manager HP Client Catalog for Microsoft SMS HP Systems Software Manager

Intel Standard Manageability

Factory Express Deployment and Lifecycle Services

Intel Core 2 Processor with vPro Technology

Trusted Platform Module (TPM) v1.2*

* Available from your HP Sales Representative or HP Channel Partner

Value Added Services and Features

HP Stable Platform Program Intel Stable Platform Program Business-to-Business Portals HP Global Series Services

* TPM module disabled where restricted by law, i.e. Russia.

Service and Support

On-site warranty and service¹: This limited warranty and service offering delivers parts, labor and on-site repair for terms up to 5 years. Response time is next business day² and includes free telephone support³ 24 x 7. Global coverage² ensures any product purchased in one country and transferred to another non-restricted country will remain fully covered under the original warranty an service offering. Some countries/regions do not offer one year onsite and labor.

¹ Terms and conditions may vary by country. Certain restrictions and exclusions apply.

² On-site services may be provided pursuant to a service contract between HP and an authorized HP third party provider, and is not available in certain countries. Global service response times are based on commercially reasonable best effort and may vary by country.

³ Technical telephone support applies only to HP configured, HP and HP qualified third party hardware and software. Toll-free calling and 24 x 7 support may not be available in some countries.

Chipset	USDT	SFF	смт
Intel Q45 Express with Intel GMA 4500 Graphics	X	X	Х
Processor	USDT	SFF	СМТ

Standard Features and Configurable Components (availability may vary by country)

Intel Celeron Processors			
Intel Celeron E3200 Processor	х	х	х
2.40 GHz, 1M L2 cache, 800 MHz FSB			
Intel Celeron E3300 Processor	Х	Х	Х
2.50 GHz, 1M L2 cache, 800 MHz FSB			
Intel Celeron E3500 Processor	Х	Х	Х
2.70 GHz, 1M L2 cache, 800 MHz FSB			
Intel Pentium Processors:	v	v	v
Intel Pentium E5300 Processor 2.60 GHz, 2M L2 cache, 800 MHz FSB	Х	Х	Х
Intel Pentium E5400 Processor	Х	Х	Х
2.70 GHz, 2M L2 cache, 800 MHz FSB			
Intel Pentium E5700 Processor	Х	Х	Х
3.00 GHz, 2M L2 cache, 800 MHz FSB	v	v	v
Intel Pentium E6300 Processor 2.80 GHz, 2M L2 cache, 1066 MHz FSB	Х	Х	Х
Intel Pentium E6500 Processor	х	х	х
2.93 GHz, 2M L2 cache, 1066 MHz FSB	~	Λ	Λ
Intel Pentium E6800 Processor	Х	Х	Х
3.33 GHz, 2M L2 cache, 1066 MHz FSB			
Intel Core 2 Duo Processors:			
Intel Core 2 Duo E7500 Processor	Х	Х	Х
2.93 GHz, 3M L2 cache, 1066 MHz FSB			
Intel Core 2 Duo E7600 Processor 3.06 GHz, 3M L2 cache, 1066 MHz FSB	Х	Х	Х
Intel Core 2 Duo E8400 Processor	х	х	Х
3.0 GHz, 6M L2 cache, 1333 MHz FSB with vPro Technology	Λ	Λ	Λ
Intel Core 2 Duo E8500 Processor	Х	Х	Х
3.16 GHz, 6M L2 cache, 1333 MHz FSB with vPro Technology			
Intel Core 2 Duo E8600 Processor	Х	Х	Х
3.33 GHz, 6M L2 cache, 1333 MHz FSB with vPro Technology			
Intel Core 2 Quad Processors:			
Intel Core 2 Quad Q8400 Processor 2.66 GHz, 4M L2 cache, 1333 MHz FSB		Х	Х
Intel Core 2 Quad Q8400s Processor (low power)	х		
2.66 GHz, 4M L2 cache, 1333 MHz FSB	Λ		
Intel Core 2 Quad Q9500 Processor		Х	Х
2.83 GHz, 6M L2 cache, 1333 MHz FSB			
Intel Core 2 Quad Q9505 Processor		Х	Х
2.83 GHz, 6M L2 cache, 1333 MHz FSB with vPro Technology			
Intel Core 2 Quad Q9505s Processor (low power) 2.83 GHz, 6M L2 cache, 1333 MHz FSB with vPro Technology	Х		
Intel Core 2 Quad Q9550 Processor		х	Х
2.83 GHz, 12M L2 cache, 1333 MHz FSB with vPro Technology		Λ	Λ
Intel Core 2 Quad Q9550s Processor (low power)	Х		
2.83 GHz, 12M L2 cache, 1333 MHz FSB with vPro Technology			
Intel Core 2 Quad Q9650 Processor		Х	Х
3.0 GHz, 12M L2 cache, 1333 MHz FSB with vPro Technology			

Intel Core 2 Processor with vPro Technology

All HP Compag 8000 Elite Series models featuring this technology include processors which are part of the Intel 2010 Stable Image

Standard Features and Configurable Components (availability may vary by country)

Platform Program (SIPP) designed to ensure the stability promise inherent in the value proposition of the HP Compaq 8000 Elite Series Business PC, thus making these models the most stable, secure, and manageable platforms available to enterprises today

The 2010 SIPP processors are:

- Core 2 Duo E8400, E8500, E8600
- Core 2 Quad Q9505, Q9505s, Q9550, Q9550s, Q9650

Intel's Core 2 Processor with vPro Technology suite of features includes:

Intel Advanced Management Technology (AMT) v5.0 – An advanced set of remote management features and functionality which provides network administrators the latest and most effective tools to remotely discover, heal, and protect networked client systems regardless of the system's health or power state. AMT 5.0 includes all features described as part of Intel Standard Manageability plus the following advanced management functions:

- Fast Call for Help a client inside or outside the firewall may initiate a call for help via BIOS screen, periodic connections, or alert triggered connection
- Remote Scheduled Maintenance pre-schedule when the PC connects to the IT or service provider console for maintenance. Remote PCs can get required patches, be inventoried, etc by connecting to their IT console or Service Provider when it's convenient
- Remote Alerts automatically alert IT or service provider if issues arise
- Access Monitor Provides oversight into Intel[®] AMT actions to support security requirements

Microsoft NAP Support – Allows AMT 5.0 to gain access to a Microsoft NAP enabled 802.1x network 00B to enable 00B SW updates, inventories, remote diagnostics, etc. NAP is a new platform and solution that controls access to network resources based on a client computer's identity and compliance with corporate governance policy. NAP allows network administrators to define granular levels of network access based on who a client is, the groups to which the client belongs, and the degree to which that client is compliant with corporate governance policy. If a client is not compliant, NAP provides a mechanism to automatically bring the client back into compliance and then dynamically increase its level of network access.

When a client attempts to access the network or communicate on the network, it must present its system health state or proof of health compliance. If a client cannot prove it is compliant with system health requirements (for example, that it has the latest operating system and antivirus updates installed), its access to the network or communication on the network can be limited to a restricted network containing server resources so that health compliance issues can be remedied. After the updates are installed, the client requests access to the network or attempts the communication again. If compliant, the client is granted unlimited access to the network or the communication is allowed.

Redundant Array of Independent Drives (RAID)

Flexible implementation:

- DriveLock is supported while in RAID mode. Users can manage the DriveLock password from within F10 Setup. Locked drives will be displayed as such in the RAID option ROM interface.
- Hard drive information can be viewed within F10 Setup while in RAID mode. Previously, the hard drives will not appear in Drive Configuration when switching to RAID mode.
- DPS Self Test can be executed on physical hard drives while in RAID mode.
- The RAID Setup Utility (accessed through CTRL-I) can be protected by the F10 Setup password.

NOTE:

RAID 1 is the only RAID configuration offered via factory configurations. The pre-configured systems:

- Are only available on the CMT and SFF form factors. The USDT does not support RAID as it does not allow for more than one hard disk drive.
- Are complete RAID systems and have both drives installed. If the CMT is configured with three hard disk drives, the third drive
 is would be unpartitioned and not part of the RAID array
- Have the necessary Option ROM configuration.
- Are pre-loaded and pre-installed with all required Intel software.
- Include a preinstalled operating system that is mirrored mode out of the box.

Standard Features and Configurable Components (availability may vary by country)

Please refer to the HP White Paper titled "Advanced Host Controller Interface (AHCI) and Redundant Array of Independent Disks (RAID) on HP Compaq 8000 Elite Series PCs" at: http://www.hp.com for more information and instructions.

DDR3 Synchronous DRAM NON-ECC System Memory

Memory upgrades are accomplished by adding single or multiple DIMMs of the same or varied sizes. This chart does not represent all possible memory configurations. The HP Compaq 8000 Elite Series PC supports non-ECC DDR3 PC3-10600 (1333 MHz) and PC3-8500 (1066 MHz) memory.

CAUTION: You must shut down the computer and disconnect the power cord before adding or removing memory modules. Regardles of the power-on state, voltage is always supplied to the memory modules as long as the computer is plugged in to an active AC outlet. Adding or removing memory modules while voltage is present may cause irreparable damage to the memory modules or system board.

Memory Configurations: Ultra Slim Desktop

Maximum Memory*

Supports up to 8 GB of DDR3 SDRAM using SO-DIMM modules. Slot 1 is black and must always be populated. Not all memory configurations possible are represented below.

NOTE:

For systems configured with more than 3 GB of memory and a 32-bit operating system, all memory may not be available due to system resource requirements.

Total Memory	ડા	ot
	Channel A (black)	Channel B (white)
1 GB	1 GB	
2 GB	1 GB	1 GB
(dual channel symmetric)		
4 GB	2 GB	2 GB
(dual channel symmetric)		
8 GB	4 GB	4 GB
(dual channel symmetric)		

* The Intel Q45 Express chipset includes a built-in Management Engine (ME), which allocates memory for manageability functions. Management Engine memory is shared with system memory. If the PC contains a single SO-DIMM, 16 MB of memory is pre-allocated for it at system startup. If the PC contains two SO-DIMMs, 32 MB of memory is pre-allocated. This memory is not made available to the operating system, just as pre-allocated video memory is not available.

Memory Configurations: Small Form Factor and Convertible Minitower

Maximum Memory*

Supports up to 16 GB of DDR3 SDRAM using DIMM modules. Slot 1 is black and must always be populated. Not all memory configurations possible are represented below.

NOTE:

For systems configured with more than 3 GB of memory and a 32-bit operating system, all memory may not be available due to system resource requirements. Addressing memory above 4 GB requires 64-bit operating system.

NOTE:

The Q45 chipset Graphics Memory Controller Hub (GMCH) supports DDR3 memory technology up to a maximum of 1066 MHz. Therefore, systems configured with PC3-10600 (1333 MHz) memory DIMMs will operate at 1066 MHz.

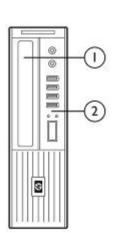
Standard Features and Configurable Components (availability may vary by country)

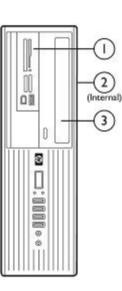
Total Memory	Slot				
	Chan	nel A	Chan	nel B	
	1 (black)	2 (white)	3 (white)	4 (white)	
1 GB	1 GB				
2 GB	1 GB		1 GB		
(dual channel symmetric)					
4 GB	1 GB	1 GB	1 GB	1 GB	
(dual channel symmetric)					
8 GB	2 GB	2 GB	2 GB	2 GB	
(dual channel symmetric)					
16 GB	4 GB	4 GB	4 GB	4 GB	
(dual channel symmetric)					

NOTE: The Intel Q45 Express chipset includes a built-in Management Engine (ME), which allocates memory for manageability functions Management Engine memory is shared with system memory. If the PC contains a single SO-DIMM, 16 MB of memory is pre-allocated f it at system startup. If the PC contains two SO-DIMMs, 32 MB of memory is pre-allocated. This memory is not made available to the operating system, just as pre-allocated video memory is not available.

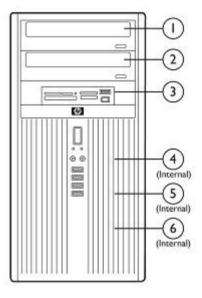
Ultra-slim Desktop

Small Form Factor





Convertible Minitower



	Ultra Slim Desktop			upport Ultra Slim Desktop Small Form Factor			Convertible Minitower		
	SDR	ODD	HDD	MCR	ODD	HDD	MCR	ODD	HDD
Quantity Supported	1	1	1	1	1	2	1	2	3
Position	1	2	3	1	3	2,1	3	1,2	4.5.6

Data Storage Drives	USDT	SFF	СМТ
160-GB Hard Disk Drives			
160GB 2.5" Hard Disk Drive	Х		
7,200 rpm, 8MB cache, 3.0 GB/s, NCQ, Smart IV			
160GB 3.5" Hard Disk Drive		Х	Х
7,200 rpm, 8MB cache, 3.0 GB/s, NCQ, Smart IV			
160GB 2.5" Hard Disk Drive		Х	Х
10,000 rpm, 16MB cache, 3.0 GB/s, NCQ, Smart III			
160GB Removable Hard Disk Drive		Х	Х
7,200 rpm, 8MB cache, 3.0 GB/s, NCQ, Smart IV			

Standard Features and Configurable Components (availability may vary by country)

	250-GB Hard Disk Drives			
	250GB 2.5" Hard Disk Drive	Х		
	7,200 rpm, 8MB cache, 3.0 GB/s, NCQ, Smart IV			
	250GB 3.5" Hard Disk Drive		Х	>
	7,200 rpm, 8MB cache, 3.0 GB/s, NCQ, Smart IV			
	250GB Removable Hard Disk Drive		Х	>
	7,200 rpm, 8MB cache, 3.0 GB/s, NCQ, Smart IV			
	320-GB Hard Disk Drives			
	320GB 3.5" Hard Disk Drive		х	>
	7,200 rpm, 8MB cache, 3.0 GB/s, NCQ, Smart IV			
	320-GB 2.5" Self Encrypting Hard Disk Drive	х	Х	>
	7,200 rpm, 8MB cache, 3.0 GB/s, NCQ, Smart IV			
	320GB Removable Hard Disk Drive		Х	>
	7,200 rpm, 8MB cache, 3.0 GB/s, NCQ, Smart IV			
	500-GB Hard Disk Drives			
	500GB 3.5" Hard Disk Drive		Х	>
	7,200 rpm, 16MB cache, 3.0 GB/s, NCQ, Smart IV			
	500GB Removable Hard Disk Drive		Х	>
	7,200 rpm, 16MB cache, 3.0 GB/s, NCQ, Smart IV			
	1-TB Hard Disk Drives			
	1 TB 3.5" Hard Disk Drive		х	>
	7,200 rpm, 16MB cache, 3.0 GB/s, NCQ, Smart IV			
	Solid State Drives			
	64GB 2.5" Solid State Drive	х	х	>
	80-GB 2.5" Solid State Drive	Х	х	>
_				
	Optical Disc Drives			
	DVD-ROM Drive ¹		Х	>
	Slimline DVD-ROM Drive ¹	Х		
	SuperMulti DVD Writer Drive ^{1,2,3}		Х	>
	Slimline SuperMulti DVD Writer Drive ^{1,2,3}	Х		
	Blu-Ray Writer Drive		Х	>
	¹ For playing DVDs, Corel WinDVD 8			
	 ²For writing CDs, choice of Sonic/Roxio Easy Media Creator 9 orRoxio Business Creator 10 ³For writing CDs and DVDs, video editing and authoring DVDs, choice of Sonic/Roxio Easy Media Creator Creator 10 	or 9 or Ro	oxio Bu	sine

Media Card Readers			
Media Card Reader (22-in-1)	Х	Х	
Media Card Reader (22-in-1) with 1394 port	Х	Х	
Secure Digital (SD) HC Reader X			

Standard Features and Configurable Components (availability may vary by country)

Security Solutions and Capabilities	USDT	SFF	СМТ
Trusted Platform Module (TPM) 1.2 ¹	х	х	х
Stringent Security (via BIOS) ²	х	Х	Х
SATA Port Disablement (via BIOS)	х	Х	Х
Drive Lock	х	Х	Х
RAID Configurations		Х	Х
HP ProtectTools Embedded Security Software	х	Х	Х
Serial, Parallel, USB enable/disable (via BIOS)	Х	Х	Х
Optional USB Port Disable at factory (user configurable via BIOS)	Х	Х	Х
Removable Media Write/Boot Control	Х	Х	Х
Power-On Password (via BIOS)	Х	Х	Х
Setup Password (via BIOS)	Х	Х	Х
Solenoid Hood Lock / Sensor		Х	Х
Hood Sensor	Х		
Support for chassis padlocks and cable lock devices	х	Х	Х
¹ TPM module disabled where use is restricted by law; for example, Russia.			

²This setting is defaulted to disable, but when enabled, the PW jumper will not clear the BIOS pre-boot authentication passwords.

Network Interface Connection	USDT	SFF	СМТ
Intel 82567LM GbE Network Connection (integrated)	Х	Х	Х
Intel Gigabit CT Desktop NIC Card		Х	Х
Broadcom NetXtreme GbE Ethernet Plus NIC (PCIe x1)		Х	Х
HP 802.11 b/g/n Wireless NIC (PCIe x1)		Х	Х
Intel Wi-Fi Link 5100 a/b/g/n Wireless NIC (mini PCI)	х		
NOTE: These wireless network interface solutions will disable the vPro Technology features.			

Modem	USDT	SFF	СМТ
LSI Hi-Speed 56K International Soft Modem (PCIe x1)		Х	Х

Graphics	USDT	SFF	СМТ
Intel Graphics Media Accelerator 4500 (integrated)	Х	Х	Х
Nvidia GeForce 310 DP PCIe x16 Graphics Card		Х	Х
Nvidia Quadro NVS 290 Graphics Card		Х	Х
Nvidia Quadro NVS 295 Graphics Card		Х	Х
NVIDIA NVS 300 PCIe x16 512MB Graphics Card		Х	Х
NVIDIA NVS 300 PCIe x1 512MB Graphics Card		Х	Х
ATI Radeon HD 4550 Graphics Card*		Х	Х
ATI Radeon HD 4650 DP (1GB) PCIe x16 Graphics Card		Х	Х
HP ADD2 SDVO + DVI-D Video Adapter		Х	Х

Standard Features and Configurable Components (availability may vary by country)

HP DisplayPort to DVI-D Adapter	х	х	Х
HP DisplayPort to VGA Adapter	Х	Х	Х
HP DisplayPort to HDMI Adapter	Х	Х	Х
HP DisplayPort Cable	Х	Х	Х
* When ordered with an Nvidia Quadro NVS 295 card, the PC is shipped with two DisplayPort to VGA Adapters. When an Nvidia Quadro NVS 295 card is purchased as an after-market option, it comes with DisplayPort to DVI-D Adapters.	two		

Multi-Media	USDT	SFF	СМТ
High Definition Audio with Realtek ALC261 codec (all ports are stereo)	Х	Х	Х
Microphone/Headphone* and dedicated headphone front ports	Х	Х	Х
Line-out and Line-In rear Ports*	Х	Х	Х
Multi-streaming capable*	Х	Х	Х
Internal Speaker (standard)	Х	Х	Х
HP Thin USB Powered Speakers(optional)	Х	Х	Х
HP TV Tuner Mini PCIe Card	Х		
HP TV Tuner PCIe x1 Card		Х	Х

* The front microphone port is re-taskable as a Line-in, Microphone-in or Headphone . Rear audio input ports are re-taskable as Line-in or Microphone-in. External speakers must be powered externally. Multistreaming can be enabled in the Realtek control panel to allow independent audio streams to be sent to/from the front and rear jacks. This allows for different audio applications to use separate audio ports on the system. For example, the front jacks could be used with a headset for a communications application while the rear jacks are being used with external speakers and a multimedia application.

Input Devices	USDT	SFF	СМТ
PS/2 Standard Keyboard	х	Х	Х
USB Standard Keyboard	х	Х	Х
USB CCID SmartCard Keyboard	Х	Х	Х
USB Mini Keyboard	х	Х	Х
USB and PS/2 Washable Keyboard	Х	Х	X
PS/2 Optical Scroll Mouse	х	х	Х
USB Optical Scroll Mouse	х	Х	х
USB Laser Scroll Mouse	х	Х	Х
USB and PS/2 Washable Mouse	х	Х	х

Miscellaneous	USDT	SFF	СМТ
FireWire (IEEE 1394) Card		Х	Х
Serial Port Adapter (RS-232 compatible)		Х	Х
Parallel Port Adapter		Х	Х
eSATA Port Adapter		Х	Х
PC Tower Stand	Х	Х	
Configure CMT in desktop orientation			Х
Rear Port/Cable Control Cover	Х		

After-Market Options (availability may vary by region)

Communications Devices	USDT	SFF	СМТ	Part Number
HP Wireless 802.11 b/g/n NIC Card		Х	Х	FH971AA
Broadcom NetXtreme GbE Ethernet Plus NIC Card		Х	Х	FS215AA
Intel Gigabit CT Desktop NIC Card		Х	Х	FH969AA
LSI Hi-Speed 56K Int'l Soft Modem Card		Х	Х	FH970AA
RJ11 Modem Adapter Kit		Х	Х	DC131C
Note:				

The use of a NIC Card (wired or wireless) will disable the vPro Technology features.

Graphics Solutions	USDT	SFF	СМТ	Part Number
ATI Radeon HD 4550 Graphics Card		Х	Х	AT042AA
ATI Radeon HD 4650 DP (1GB) PCIe x16 Graphics Card			Х	VN566AA
Nvidia Quadro NVS 290 PCIe x16 Graphics Card		Х	Х	KG748AA
Nvidia Quadro NVS 290 PCIe x1 Graphics Card		Х		KN586AA
Nvidia Quadro NVS 295 Graphics Card		Х	Х	FY943AA
NVIDIA NVS 300 PCIe x16 512MB Graphics Card		Х	Х	BV456AA
NVIDIA NVS 300 PCIe x1 512MB Graphics Card		Х	Х	BV457AA
Nvidia GeForce 310 DP PCIe x16 Graphics Card		Х	Х	VG885AA
HP ADD2 SDVO + DVI-D Video Adapter		Х	Х	DY674A
DMS59 DVI Dual-head Connector Cable		х	х	DL139A
HP DVI to DVI cable		Х	Х	DC198A
HP DisplayPort To DVI-D adapter	х	Х	Х	FH973AA
HP DisplayPort To DL DVI-D adapter	х	Х	Х	NR078AA
HP DisplayPort to VGA Adapter	Х	Х	Х	AS615AA
HP DisplayPort Cable Kit	Х	Х	Х	VN567AA
Hard Disk Storage Drives	USDT	SFF	СМТ	Part Number
HP 160GB SATA NCQ SMART IV Hard Disk Drive		Х	Х	PY277AT
HP 250GB SATA NCQ SMART IV Hard Disk Drive		Х	Х	PY278AA
HP 320GB SATA NCQ SMART IV Hard Disk Drive		Х	Х	FH963AA
HP 500GB SATA NCQ SMART IV Hard Disk Drive		Х	Х	KW347AA
HP 64-GB Solid State Drive	х	х	х	VG679AA
HP 80-GB Solid State Drive	х	х	Х	BM848AA
HP eSATA Adapter		х	х	FH966AA
HP Removable SATA Hard Drive Enclosure (frame & carrier)		х	Х	RY102AA
HP Removable SATA Hard Drive Enclosure (Carrier Only)		х	х	RY103AA

After-Market Options (availability may vary by region)

put Devices	USDT	SFF	СМТ	Part Numbe
HP PS/2 Standard Keyboard	х	Х	Х	DT527A
HP USB Standard Keyboard	х	Х	Х	DT528A
HP USB Mini Keyboard	Х	Х	Х	AS601AA
HP USB Gray Keyboard	Х	Х	Х	DT529A
HP USB SmartCard Keyboard	Х	Х	Х	ED707AA
HP USB Keyboard and Mouse Kit	Х	Х	Х	RC465AA
HP USB Washable Keyboard	Х	х	Х	VF097AA
HP USB and PS/2 Washable Mouse	Х	Х	Х	BM866AA
HP USB and PS/2 Washable Keyboard and Mouse Kit	Х	Х	Х	BU207AA
HP PS/2 Optical Scroll Mouse	Х	х	х	EY703AA
HP USB Optical Scroll Mouse	х	Х	Х	DC172AT
HP USB Laser Mouse	х	Х	Х	GW405AT
HP USB Travel Mouse	Х	Х	Х	RH304AA
HP 2.4GHz Wireless Keyboard and Mouse	х	х	Х	NB896AA
/stem Memory	USDT	SFF	СМТ	Part Numbe
1 GB DIMM		Х	Х	AT023AA
2 GB DIMM		Х	Х	AT024AA
4 GB DIMM		Х	Х	VH638AA
1 GB SO-DIMM	х			VH639AA
2 GB SO-DIMM	Х			VH640AT
4 GB SO-DIMM	Х			VH641AT
ultimedia Devices	USDT	SFF	СМТ	Part Numbe
HP Thin USB Powered Speakers	Х	Х	Х	KK912AA
DVD-ROM Drive		Х	х	AR629AA
SuperMulti Drive		Х	Х	AR630AA
Blu-Ray Writer Drive		Х	Х	AR482AA
DVD-ROM Drive (Slimline	Х			VP033AA
SuperMulti Drive (Slimline)	Х			VP034AA
emovable Media Storage	USDT	SFF	СМТ	Part Numbe
HP USB External Diskette Drive	х	х	Х	DC141B
HP Media Card Reader (22-in-1)		Х	Х	AR941AA
HP Media Card Reader (22-in-1) with FireWire (IEEE 1394)		х	Х	AR942AA

After-Market Options (availability may vary by region)

Security Devices	USDT	SFF	СМТ	Part Number
HP/Kensington MicroSaver Cable Lock	Х	Х	Х	PC766A
HP Business PC Security Lock	х	Х	Х	PV606AA
HP USDT Rear Port Controller Cover	х			VN571AA
HP SFF Solenoid Lock and Hood Sensor		Х		BP428AA
HP CMT Solenoid Lock and Hood Sensor			Х	DE618A
HP SFF Wall Mount/Security Sleeve		Х		VN570AA

HP Client Automation Software	USDT	SFF	СМТ	Part Number
HP Client Automation – Standard Edition (single seat)	Х	Х	Х	T3488AA
HP Client Automation – Standard Edition (10 seats)	Х	Х	Х	TA599AA
HP Client Automation – Standard Edition (100 seats)	Х	Х	Х	TA600AA
HP Client Automation – Standard Edition (500 seats)	Х	Х	Х	TA601AA
HP Client Automation – Standard Edition (1,000 seats)	Х	Х	Х	T3489AA

Stands and Accessories	USDT	SFF	СМТ	Part Number
HP Integrated Work Center Stand	Х			GN783AA
HP USDT Tower Stand	Х			VN568AA
HP SFF Tower Stand		Х		VN569AA
HP Integrated Work Center – Small Form Factor		Х		QK549AA
HP Serial Port Adapter (RS-232 compatible)		Х	Х	PA716A
HP Parallel Port Adapter		Х	Х	KD061AA
HP 5.25" Blank Bezel Kit (50 pack)		Х	Х	DC177B
HP FireWire (IEEE 1394) Card		Х	Х	PA997A

Technical Specifications

PCI

N/A

Neights and Dimensions configured with 1 HDD and 1 ODD)	Ultra-slim Desktop	Small Form Factor	Convertible Minitower
Chassis	2.6 x 9.9 x 10 in	3.95 x 13.30 x 14.9 in	17.63 x 7.00 x 17.5 in
(H x W x D)	66 x 251.5 x 254 mm	100 x 338 x 378.5 mm	447.8 x 177.8 x 444.5 mm
System Volume	257.5 cu in	782.77 cu in	2160 cu in
•	4.22 L	12.8 L	35.4 L
Tower Stand	1.07 x 4.92 x 6.69 in	1.12 x 7.01 x 7.87 in	N/A
(H x W x D)	27.2 x 124.9 x 169.9 mm	28.5 x 178 x 200 mm	
Packaging	8.60 x 15.68 x 19.68 in	9.00 x 19.68 x 23.38 in	22.64 x 12.72 x 24.41 in
(H x W x D)	218.4 x 398.3 x 499.9 mm	228.6 x 499.9 x 593.85 mm	575.0 x 323 x 620 mm
System Weight	6.75 lb	16.72 lb	24.54 lb
	3.07 kg	7.6 kg	11.15 kg
Shipping Weight	14.42 lb	17.86 lb	34.0 lb
	6.54 kg	8.1 kg	15.42 kg
Max Supported Weight	77 lb	77 lb	77 lb
(desktop orientation)	35 kg	35 kg	35 kg
/O Ports	Ultra-slim Desktop	Small Form Factor	Convertible Minitower
USB 2.0	Front – four (4) ports Rear – six (6) ports		
Serial	N/A	one RS-232 compatible port st	andard
		second port available optional	y
Parallel	N/A	one port available as an option	
eSATA	N/A	one port available as an option	
PS/2	color coded support for keybo	ard (purple) and mouse (green)	
Video	VGA and DisplayPort provide in	ntegrated dual independent monito	or support
DVI output	available via optional DisplayP	ort to DVI Adapter	
Audio	Note:	one crophone or line input), line out formation on re-taskable audio po	rts
NIC	Industry standard RJ-45 port a	ccesses the integrated network int	erface controller
Slots	Ultra-slim Desktop	Small Form Factor	Convertible Minitower
Type and quantity	(1) mini PCI Express	(1) PCI(2) PCI Express x1(1) PCI Express x16	(3) PCI (1) PCI Express x1 (half-length (2) PCI Express x16
Slot specifications		Low profile – 2.5" Length: 6.6" 25W maximum	Full height – 4.2" Primary x16 slot supports 75W or 35W card

(1)

35W card

(3)

Secondary slot functions electrically as a x4 slot

25W max. power

Technical Specifications

PCI Express x16	N/A	(1)	(2) 75W max. power (primary) 35W max. power (secondary)
PCI Express x1	N/A	(2) 10W max. power	(1) 10W max. power
		Tow max. power	TOW Max. power

Bays	Ultra-slim Desktop	Small Form Factor	Convertible Minitower
3.5" external	N/A	1 bay available for Media Card Reader unless used for a secondary hard drive	N/A
5.25" external	N/A	1 bay – 8.19" depth	3 bays Top two bays accept drives up to 8.19" depth Bottom bay accepts drives up to 5.7" depth
Slimline	1 bay for ODD	N/A	N/A
Secure Digital (SD) Reade	r SD Reader or blank	N/A	N/A
Internal Drive Bays	1 bay for 2.5" drive	1 bay for 3.5" drive	3 bays for 3.5" drives
Controller	Ultra-slim Desktop	Small Form Factor	Convertible Minitower
Hard Drive Controller	Serial ATA Supports SATA 1.5-GB/s and 3	.0-GB/s	
SATA Interfaces	(1) Total	(4) Total: (3) common SATA (1) eSATA	(5) Total: (4) common SATA (1) eSATA
Host SATA Controller		rface (AHCI) Revision 1.2. The specif erface between system software and	

Unit Environment and Operating Conditions

General Unit Operating Guidelines

- Keep the computer away from excessive moisture, direct moisture and the extremes of heat and cold, to ensure that unit is operated within the specified operating range.
- Leave a 10.2 cm (4 in) clearance on all vented sides of the computer to permit the required airflow.
- Never restrict airflow into the computer by blocking any vents or air intakes.
- Do not stack computers on top of each other or place computers so near each other that they are subject to each other's recirculated or preheated air.
- Occasionally clean the air vents on the front, back, and any other vented side of the computer. Lint, dust and other foreign matter can block the vents and limit the airflow.
- If the computer is to be operated within a separate enclosure, intake and exhaust ventilation must be provided on the enclosure and the same operating guidelines listed above will still apply.

Temperature Range	Operating: 50° to 95° F (10° to 35° C)*	
	Non-operating: –22° to 140° F(–30° to 60° C)	
Relative Humidity	Operating: 10% to 90% (non-condensing at ambient) Non-operating: 5% to 95% (non-condensing at ambient)	
Maximum Altitude	Operating: 10,000 ft (3048 m)	
(unpressurized)	Non-operating: 30.000 ft (9144 m)	

*Operating temperature is de-rated 1.0 deg C per 300 m (1000 ft) to 3000 m (10,000 ft) above sea level, no direct sustained sunlight. Maximum rate of change is 10 deg C/Hr. The upper limit may be limited by the type and number of options installed.

Technical Specifications

Power Supply	Ultra Slim Desktop	Small Form Factor	Convertible Minitower
Standard Efficiency	N/A	240W active PFC	320W active PFC
High Efficiency*	135W active PFC 87% efficient	240W active PFC 87/89/85% efficient at 20/50/100% load	320W active PFC 87/89/85% efficient at 20/50/100% load
Operating Voltage Range	90 – 264 VAC	90 – 264 VAC	90 – 264 VAC
Rated Voltage Range	100 – 240 VAC	100 – 240 VAC	100 – 240 VAC
Rated Line Frequency	50/60 Hz	50/60 Hz	50/60 Hz
Operating Line Frequency Range	47 – 63 Hz	47 – 63 Hz	47 – 63 Hz
Rated Input Current	N/A	4A	5.5A
Rated Input Current with Energy Efficient* Power Supply	2.4A	4A	5.5A
Current Leakage (NFPA 99)	< 250 µA	< 275 μA	< 450 µA
Power Supply Fan	N/A	92mm variable speed	92mm variable speed
Power Cord Length	N/A	6 ft (1.83 m)	6 ft (1.83 m)
External Power Adapter			
Dimensions	6.7 x 2.6 x 1.5 in	N/A	N/A
Total Cord Length	12 ft 8 in	N/A	N/A

*High efficiency power supply is a requirement for ENERGY STAR qualification in conjunction with a select range of processors and modules

ROM BIOS Information

Key features of the HP BIOS include:

- Deployment and manageability HP BIOS provides several technologies that help integrate the HP Elite PC into the enterprise, such as PXE, remote configuration, remote control, and F10 Setup support for 12 languages.
- Select models feature either Intel Standard Manageability or Core 2 processor with vPro Technology.
- Stability HP BIOS supports the HP stable product roadmap by releasing only critical BIOS changes to the factory and advance change notification.
- Computrace agent For tracking and tracing services, available in select countries, separate software and purchase of a subscription is required.
- Thermal and power management The HP BIOS provides and enables thermal and power management technologies so
 component temperatures are managed for high reliability and to assist in operating the HP Business Desktop computer in any
 enterprise environment.
- Acoustic performance Industry leading acoustic emissions across the range of operating conditions.
- Serviceability HP BIOS provides diagnostic and detailed service information.
- Upgrades and recovery HP BIOS provides numerous ways to upgrade HP Business Desktop computers, including BIOS update from within DOS (Flashbin), BIOS updates from within Windows (HPQFlash), HP Client Manager, and fail-safe recovery. In addition, the HP Business Desktop BIOS Utilities tool enables replicated BIOS setup throughout the Enterprise; it is available from within the BIOS software and from the support website.

Additional HP BIOS Features

- Power-On password Helps prevent an unauthorized user from powering on the system.
- Administrator password Also known as the setup password, this helps prevent unauthorized changes to the system configuration. If the administrator password is not known, the BIOS version cannot be changed and changes cannot be made to BIOS settings using F10 setup or under the OS.
- Advanced Configuration and Power Interface (ACPI) Represents a significant innovation in power and configuration
 management, allowing operating systems and applications to manage power based on activity and usage. HP Elite models use
 ACPI to provide power conservation features.
- S5 Max Power Savings setting supports EU Lot6 requirement and allows the computer to power down below 1W is S5 (wher turned off). When S5 Max Power Savings feature is enabled power to slots is turned off along with WOL functionality.

Technical Specifications

Other Features

- Advanced Configuration and Power Management Interface (ACPI). Allows the system to wake from a low power mode. Controls
 system power consumption, making it possible to place individual cards and peripherals in a low-power or powered-off state
 without affecting other elements of the system.
- System Management BIOS v2.6
- Intel Wired for Management support; industry wide initiative to make Intel architecture based PCs, servers and mobile computers more inherently manageable out-of-the-box and over the network
- Dual State Power Button; acts as both an on/off button and a suspend-to-sleep button

Serviceability Features

- Dual colored power LED on front of computer to indicate either normal or fault condition
 - Diagnostic LED Explanation Table:
 - Number of 1-second red LED blinks followed by a 2-second pause, then repeats:
 - 2 processor thermal protection activated
 - 3 processor not installed
 - 4 power supply failure
 - 5 memory error
 - 6 video error
 - 7 PCA failure (ROM detected failure prior to video)
 - 8 invalid ROM, bootblock recovery mode
 - 9 system not fetching code
 - 10 system hang while loading an option ROM
- System/Emergency ROM
- Flash ROM
- CMOS Battery Holder for easy replacement
- Flash Recovery with Video Configuration Record Software
- 5 Aux Power LED on System PCA
- Processor ZIF Socket for easy Upgrade
- Over-Temp Warning on Screen (Requires IM Agents)
- Clear Password Jumper
- DIMM Connectors for easy Upgrade
- Clear CMOS Button
- NIC LEDs (integrated) (Green & Amber)
- Dual Color Power and HD LED To Indicate Normal Operations and Fault Conditions
- Color coordinated cables and connectors
- Tool-less Hood Removal
- Front power switch
- System memory can be upgraded without removing the system board or any internal components
- Tool-less Hard Drive, CD & Diskette Removal
- Green Pull Tabs, and Quick Release Latches for easy Identification Note:

thumb screw release mechanism is used with the Ultra-slim Desktop chassis cover.

Additional Features	Description
Intel® Standard Manageability*	 Requires the utilization of the integrated network connection Available with selected processors not part of the Intel Stable Intel Platform Program (SIPP) Intel Advanced Management Technology (AMT) v3.2 Basic PC management capabilities such as asset inventory, HW alerting, SOL/IDE-F remote configuration, agent presence and system defense. DASH 1.1 compliance. Support for profile updates. Host VPN support for local management VPN tunneling

Technical Specifications

* PCc with Intol Standard Managoability incl	ude features of Intel Active Management Technology (Intel AMT). Intel AMT requires the
computer system to have an Intel AMT-ena and a corporate network connection. Setup console or further integration into existing http://www.intel.com/technology/platforn	bled chipset, network hardware and software, as well as connection with a power source requires configuration by the purchaser and may require scripting with the managemen security frameworks to enable certain functionality. For more information, see <u>n-technology/intel-amt/.</u>
Intel Core 2 Processor with vPro Technolog	 Requires the utilization of the integrated network connection Available with selected processors which are part of the Intel Stable Intel Platform Program (SIPP) Intel Advanced Management Technology (AMT) v5.0 Intel Standard Manageability technologies (see above for a list of features) Fast Call for Help – client outside the firewall may initiate a call for help via BIOS screen, periodic connections, or alert triggered connection Audit Logs – policy based log of AMT actions to deter rogue administrator actions Microsoft NAP Support – allows AMT to gain access to a Microsoft NAP enabled 802.1x network 00B to enable 00B SW updates, inventories, remote diagnostics, etc. Remote Scheduled Maintenance – Pre-schedule when the PC connects to the IT or service provider console for maintenance Remote Alerts – automatically alert IT or service provider if issues arise Access Monitor – Provides oversight to support security requirements
DASH 1.1 support (Desktop and Mobile	A standards initiative for representing out-of-band management capability for
Architecture for System Hardware)	computer systems. It is a secure, web-services based successor to ASF.
ASF 2.0 support (Alert Standard Format)	Industry-standard specification for network alerting in operating system-absent environments
TXT (Trusted Execution Technology) and	TXT allows for secure management (via TPM) and measured launch of VMM,
VT-d (Virtualized devices)	as well as teardown of secrets in unexpected reset case. TXT support provided in select Intel processors
	VT-d is a chipset technology that virtualizes directed I/O Together, TXT and VT-d may be used to support verified launch of a known trusted VMM that also may protect VMs from accessing each other's memory.
Computrace	Computrace agent support standard
Towerable Orientation	Product can be oriented as either a desktop or a tower
Drive Lock	Implementation of the industry standard ATA Security feature set. When enabled, it prevents software access to user data on the drive until one or two user- defined passwords are provided.
Drive Protection System	DPS Access through F10 Setup during Boot
	A diagnostic hard drive self test. It scans critical physical components and every secto of the hard drive for physical faults and then reports any faults to the user
	Running independently of the operating system, it can be accessed through a Windows
	based diagnostics utility or through the computer's setup procedure. It produces an evaluation on whether the hard drive is the source of the problem and needs to be replaced.
	The system expands on the Self-Monitoring, Analysis, and Reporting Technology (SMART), a continuously running systems diagnostic that alerts the user to certain typ of failures.
SMART Technology (Self-Monitoring, Analysis and Reporting Technology)	Allows hard drives to monitor their own health and to raise flags if imminent failures were predicted
SMART I – Drive Failure Prediction	Predicts failures before they occur. Tracks fault prediction and failure indication parameters such as re-allocated sector count, spin retry count, calibration retry count
SMART II – Off-Line Data Collection	By avoiding actual hard drive failures, SMART hard drives act as "insurance" against unplanned user downtime and potential data loss from hard drive failure
SMART III – Off-Line Read Scanning with Defect Reallocation	IOEDC: I/O Error Detection Circuitry

Technical Specifications

SMART IV – End-to-End CRC for hard drives Interface in F10 setup provides confirmation of SMART IV support.

Technical Specifications - Audio

High Definition Audio

nigh Dernition Addio	
Туре	Integrated
HD Stereo Codec	Realtek 4-channel ALC261 codec
	Front microphone-In (150-K ohm Input Impedance
	Rear Line-In/Microphone input (150-K ohm Input Impedance, function is configurable by audio driver)
	Rear Line-Out* (190 ohms Output Impedance, expects at least a 10-K ohm load)
Audio I/O Ports	Front Headphone-Out (0.5 Ohm Output Impedance, expects at least a 32 ohm load) Front Microphone/Headphone jack is re-task able to provide Microphone input, line-in or Headphone output to support connecting two headphones to the front of the system. When configured as a second front headphone output, both front headphone outputs are always driven with the same signal.
Internal Speaker Amplifier	For the internal speaker only. External speakers must be powered externally. Rear Line-in audio port is re-taskable as either Line-in or Microphone-In.
Multistreaming Capable	Multi-streaming can be enabled in the Realtek control panel to allow independent audio streams to be sent to/from the front and rear jacks.
Sampling	8 kHz – 192 kHz
Wavetable Syntheses (software)	Yes – Uses OS soft wavetable
Analog Audio	Yes
# of Channels on Line-Out (mono/stereo)	Stereo (Left & Right channels)
Internal Audio Speaker Power Rating	1.5 W
Internal Speaker	Yes
External Speaker Jack (Line-Out)	Yes
Note:	

The audio ports/jacks provided by all of our systems are 3.5mm in diameter. This would include both the front jacks and rear jacks, fc audio in/out, mic in and headphone out.

HP Thin USB Powered Speakers

on/Off/Volume Controls	Right side of right speaker
Power LED	Front of right speaker (green)
Frequency Response	FO to 20kHz
Watts	2/3 watt (normal/maximum)
Dimensions/Speaker (H × W × D)	5.72 x 3.74 x 0.96 in 14.52 x 9.50 x 2.45 cm
Net Weight	0.68 lbs 0.31 kg
Color	Black
Environmental	14° to 104° F –10° to 40° C
(all conditions non-condensing)	Relative Humidity 40% to 90%
	Input Cord: 5.91 ft 1800mm
Speaker Cable Length	L-channel Cord: 3.28 ft 1000mm



Technical Specifications - Audio

USB Cord: ^{5.91 ft} 1800mm **Technical Specifications - Communications**

Intel 82578 GbE Network Connection (integrated)

Connector	RJ-45
Controller	Intel 82578 Gigabit platform LAN Connect Networking Controller
Memory	24 KB FIFO packet buffer memory
Data rates supported	10/100/1000 Mbps
Compliance	IEEE 802.1P, 802.1Q, 802.2, 802.3, 802.3 ab and 802.3u compliant
Bus architecture	GLCI, LCI interface. Intel specific MAC to PHY interface
Data transfer mode	PCIe-like interface for 1000 speed, SMBus interface for lower 10/100 speeds.
Data rates supported	10/100/1000 Mbps
Compliance	IEEE 802.1P, 802.1Q, 802.2, 802.3, 802.3 ab and 802.3u compliant
Data transfer mode	At gigabit GLCI (Intel proprietary 802.3 series-based interface) is for Data, LCI (parallel bus) for MDIO, at 10/100 LCI for both data and MDIO, GLCI is idle.
Hardware certifications	FCC B, CE, TUV- cTUVus Mark Canada and United States, TUV- GS Mark for European Union
Power requirement	Requires 3.3V & 1.2V. Power consumption 761 Milliwatts
ACBS	Intel Auto Connect Battery Saving feature
Boot ROM support	Yes
Network transfer mode	Full-duplex Half-duplex (not supported for the 1000BASE-T transceiver)
Network transfer rate	10BASE-T (half-duplex) 10 Mbps 10BASE-T (full-duplex) 20 Mbps 100BASE-TX (half-duplex) 100 Mbps 100BASE-TX (full-duplex) 200 Mbps 1000BASE-T (full-duplex) 2000 Mbps
Operating temperature	0° to 85° C
Management	WOL, auto MDI crossover, PXE, Muti-port teaming, RSS, Advanced cable diagnostic.
Alerting	ASF 2.0 support, AMT 3.0 support

Broadcom NetXtreme GbE Ethernet Plus Network Interface Controller

Connector	RJ-45
Controller	Broadcom 5761 PCI-Express LAN Controller
Memory	8 MB NVRAM serial Flash
Data rates supported	10/100/1000 Mbps
Compliance	IEEE 802.1P, 802.1Q, 802.2, 802.3, 802.3AB, 802.3u, and 802.3x
Bus architecture	PCI-Express
Data path width	Single Channel PCI-Express
Data transfer mode	Bus Master DMA
Hardware certifications	FCC class B, Canada and US NRTL Mark, C-Tick for Australia, BSMI for Taiwan, VCCI for Japan, MIC for Korea, GOST for Russia, UL listed (E212044), European Union Notice (CE 0682)
Power requirement	1.8W @ 3.3V
Boot ROM support	Yes
Network transfer mode	Full-duplex
	Half-duplex (not available for the 1000BASE-T transceiver)

Technical Specifications - Communications

Network transfer rate	10BASE-T (half-duplex) 10 Mbps 10BASE-T (full-duplex) 20 Mbps 100BASE-TX (half-duplex) 100 Mbps 100BASE-TX (full-duplex) 200 Mbps 1000BASE-T (full-duplex) 2000 Mbps
Environmental	Operating temperature32° to 131°F (0° to 55° C) Operating humidity131° F (55° C) with 5% to 95% non-condensing humidity
Dimensions	2.75 in x 4.13 in (7 cm x 10.5 cm), low profile compatible
Operating system driver support	Windows Vista 32-bit SP1, Windows Vista x64 SP1, Windows XP 32 bit professional
Management capabilities	ACPI, WOL and DMI 2.0, PXE 2.0, WfM 2.0, Broadcom mgmt utility, ASF2.0, DASH 1.0 and DASH 1.1 profiles

Intel GbE CT Desktop Network Interface Connection

ControllerIntel 82574L Gigabit Ethernet ControllerMemoryIntegrated Dual 48K configurable transmit receive FIFO BuffersData rates supported10/1000 MbpsComplianceIEEE 802.1P, 802.1Q, 802.2, 802.3, 802.3AB and 802.3u compliant, 802.3x floBus architecturePCI-E 1.0aData path widthX1, 250 MB/s, Bi-directional interfaceData transfer modeBus-master DMAHardware certificationsFCC, B, CE, TUV- cTUVus Mark Canada and United States, TUV- GS Mark for EurPower requirementAux 3.3V, 3.0 Watts in 1000base-T and 2.0 Watts in 100Base-T	
Data rates supported10/100/1000 MbpsComplianceIEEE 802.1P, 802,1Q, 802.2, 802.3, 802.3AB and 802.3u compliant, 802.3x floBus architecturePCI-E 1.0aData path widthX1, 250 MB/s, Bi-directional interfaceData transfer modeBus-master DMAHardware certificationsFCC, B, CE, TUV- cTUVus Mark Canada and United States, TUV- GS Mark for European	
ComplianceIEEE 802.1P, 802,1Q, 802.2, 802.3, 802.3AB and 802.3u compliant, 802.3x floBus architecturePCI-E 1.0aData path widthX1, 250 MB/s, Bi-directional interfaceData transfer modeBus-master DMAHardware certificationsFCC, B, CE, TUV- cTUVus Mark Canada and United States, TUV- GS Mark for European	
Bus architecturePCI-E 1.0aData path widthX1, 250 MB/s, Bi-directional interfaceData transfer modeBus-master DMAHardware certificationsFCC, B, CE, TUV- cTUVus Mark Canada and United States, TUV- GS Mark for European	
Data path widthX1, 250 MB/s, Bi-directional interfaceData transfer modeBus-master DMAHardware certificationsFCC, B, CE, TUV- cTUVus Mark Canada and United States, TUV- GS Mark for Europe	w control
Data transfer modeBus-master DMAHardware certificationsFCC, B, CE, TUV- cTUVus Mark Canada and United States, TUV- GS Mark for Europe	
Hardware certifications FCC, B, CE, TUV- cTUVus Mark Canada and United States, TUV- GS Mark for Eu	
Power requirementAux 3.3V, 3.0 Watts in 1000base-T and 2.0 Watts in 100Base-T	ropean Union
Boot ROM support Yes	
10BASE-T (half-duplex) 10 Mbps	
10BASE-T (full-duplex) 20 Mbps	
Network transfer rate 100BASE-TX (half-duplex) 100 Mbps	
100BASE-TX (full-duplex) 200 Mbps	
1000BASE-T (full-duplex) 2000 Mbps (actual rate limited by PCI Bus)	
Environmental Operating temperature 32° to 131°F (0° to 55° C)	
Operating humidity85% at 131° F (55° C)	
Dimensions 4.75 x 2.25 x 0.8 in (12.1 x 5.7 x 2.0 cm)	
Management WOL, PXE, DMI, WFM 2.0	

Technical Specifications - Communications

HP Wireless Network Connection 802.11 b/g/n

Dimensions (L x H)	3.3 x 4.7 in 8.5 x 12 cm		
Weight	0.08 lbs 40 g		
Controller	Ralink RT2790		
System interface	PCIExpress x1		
Network standard	802.11 b/g/n		
Frequency band	2.400 - 2.497 GHz		
Operating temperature	14° to 149°F, operating (-10° to	65°C, operating)	
Storage temperature	-40° to 176°F, non-operating (-4	10° to 80°C, non-operating)	
Humidity	10-90% operating 5-95% non-operating		
Operating voltage	3.3V +/- 9% 12V +/- 8%		
	Platform/WLAN Mode	Power Con	sumption
	Maximum Power Consumption	10 Watts	
	Transmit Only	4 Watts maximum averaged powe	er over 1 second
	Transmit Packet or Active Scanning	1000 mA peak current for 100 mi	croseconds or longer
Power consumption	Receive Only Mode or Idle without IEEE PSP mode enabled	3 Watts maximum averaged over	1 second
	Idle, with IEEE PSP mode enable	d1.0 Watts maximum averaged ove	er 1 second
	Transmit Disabled (turned off in software)	50 mW maximum, averaged over	1 second
	Platform in S3 or S4 (power removed from Low Profile PCI Express Card)	5 mW maximum, averaged over 1	second
	802.11b mode	+19 dBm +/- 1.0 dB maximum	
Output power (approximately)	802.11g mode	+17 dBm +/- 1.0 dB maximum	
	EWC mode	+17 dBm +/- 1.0 dB maximum (to	tal power in all transmit chains)
	Mode	Data rate	Sensitivity
	802.11b	1 Mbps	-94 dBm
	802.11b	11 Mbps	-85 dBm
	802.11g	6 Mbps	-91 dBm
	802.11g	18 Mbps	-85 dBm
	802.11g	48 Mbps	-75 dBm
Receive sensitivity	802.11g	54 Mbps	-72 dBm
	EWC (2.4 GHz)	6.5 Mbps	-87 dBm
	EWC (2.4 GHz)	54 Mbps	-82 dBm
	EWC (2.4 GHz)	81 Mbps	-78 dBm
	EWC (2.4 GHz)	162 Mbps	-74 dBm
	EWC (2.4 GHz)	270 Mbps	-68 dBm
	EWC (2.4 GHz)	300 Mbps	-64 dBm
	Data Rate (MCS)	Minimum Th	
	1 Mbps (802.11 b)	700 k	•
	2 Mbps (802.11 b)	1.4 M	•
	5.5 Mbps (802.11 b)	3.5 M	bps

Technical Specifications	- Communications	
	11 Mbps (802.11 b)	5.9 Mbps
	12 Mbps (802.11 g)	6 Mbps
	18 Mbps (802.11 g)	9 Mbps
	24 Mbps (802.11 g)	12 Mbps
	36 Mbps (802.11 g)	18 Mbps
	48 Mbps (802.11 g)	21 Mbps
	54 Mbps (802.11 g)	22.5 Mbps
	6.5 Mbps (20 MHz EWC)	4.5 Mbps
	13 Mbps (20 MHz EWC)	9 Mbps
	19.5 Mbps (20 MHz EWC)	13.5 Mbps
	26 Mbps (20 MHz EWC)	18 Mbps
Data transfer rate	39 Mbps (20 MHz EWC)	27 Mbps
	52 Mbps (20 MHz EWC)	36 Mbps
	58.5 Mbps (20 MHz EWC)	40 Mbps
	65 Mbps (20 MHz EWC)	45 Mbps
	78 Mbps (20 MHz EWC)	54 Mbps
	104 Mbps (20 MHz EWC)	72 Mbps
	117 Mbps (20 MHz EWC)	81 Mbps
	130 Mbps (20 MHz EWC)	91 Mbps
	13.5 Mbps (40 MHz EWC)	8 Mbps
	27 Mbps (40 MHz EWC)	16 Mbps
	40.5 Mbps (40 MHz EWC)	24 Mbps
	54 Mbps (40 MHz EWC)	32 Mbps
	81 Mbps (40 MHz EWC)	48 Mbps
	108 Mbps (40 MHz EWC)	64 Mbps
	121.5 Mbps (40 MHz EWC)	72 Mbps
	135 Mbps (40 MHz EWC)	81 Mbps
	IEEE and WiFi compliant 64 / 128 bit WEP encryption	
	AES: CCM	
	802.1x authentication	
Security	WPA: 802.1x. WPA-PSK and TKIP	
	WPA2 certification	
	IEEE 802.11i	
	Cisco Certified Extensions, all versions through V5	
Antenna	HP part number 497792-001	
Certifications	Wi-Fi certified	
Certifications for use by country	United States, Canada, Peru, Taiwan	

Intel WiFi Link 5100 a/b/g/n Wireless Network Interface Connection (USDT)

IEEE 802.11a IEEE 802.11b IEEE 802.11g IEEE 802.11n

_

Technical Specifications - Communications

Wireless LAN Standards	Note:		
	specifications differ from the dr	raft 2.0 are draft specifications and are not final. If the final aft specifications, it may affect the ability of the notebook to In WLAN devices. In countries where n draft 2.0 is not allowed, this	
	Wi-Fi certified (802.11a/b/g only	v)	
Interoperability		ogram compliant (802.11a/b/g only) with Microsoft Windows Vista	
	Tested with wireless access point	nts from several major manufacturers	
Frequency Band	2.4 GHz and 5 GHz		
Antenna Structure	1 transmit; 2 receive (1x2)		
	802.11b: 1, 2, 5.5, 11 Mbps		
	802.11a/g: 6, 9, 12, 18, 24, 36, 4	8, 54 Mbps	
Data Rates		a rates, ranging from 6 Mbps to 300 Mbps, depending on the ulation Coding Scheme, and Guard Interval used, as defined in IEEE	
Modulation	Direct Sequence Spread Spectru DBPSK, DQPSK, CCK, OFDM, BPSI		
Security	••	WPA, WPA2, hardware-accelerated AES (support for key sizes of 128 entication types EAP-TLS, EAP-TTLS, PEAP-GTC, PEAP-MSCHAPv2,	
Security		ures (proven compatibility with Cisco Aironet infrastructure product xtensions Program Version 4) with Microsoft Windows Vista and XP	
Sub-channels	Multinational support with frequ	ency bands and channels compliant to local regulations.	
Media Access Protocol	CSMA/CA (Collision Avoidance) with ACK		
Network Architecture Models	Ad-hoc (Peer to Peer) Infrastructure (Access Point Required)		
Roaming	IEEE 802.11 compliant roaming between access points		
Output Power (for CCK)	15 dBm		
Output Power (for OFDM; power varies by data rate)	15 dBm		
	Transmit: 2.3 Watts (average, w	ith one spatial streams)	
Power Consumption	Receive: 1.9 Watts (average wit	h two receive chains	
	Idle mode: 30 mW (average)		
	Radio off: 20 mW (max)		
Power Management	ACPI compliant power managen 802.11 compliant power saving	mode	
Receiver Sensitivity ⁴	300 Mbps: -68 dBm, 54 Mbps: -7	'4 dBm, 6 Mbps: -90 dBm	
Antenna Connections	3 U.FL type connectors, 50 ohm	nominal impedance	
	802.11 a - Typical (@6 Mbps)	600 feet - Outdoor Open Area 150 feet - Indoor, Office environment	
Range	802.11 b - Typical (@1 Mbps)	1200 feet - Outdoor Open Area 300 feet - Indoor, Office environment	
	802.11 g - Typical (@1 Mbps)	1200 feet - Outdoor Open Area 300 feet - Indoor, Office environment	
Form Factor	PCI-Express MiniCard		
Weight	0.013 lb (6 g)		
Dimensions	0.19 x 1.2 x 2.0 in (4.75 x 29.85	x 50.8 mm)	
Operating Voltage	3.3V +/- 9%, 1.5V +/- 5%		

Technical Specifications - Communications

Temperature	Operating: 32° to 176° F (0° t Non-operating: -40° to 176° F (-4		
Humidity	Operating: 10% to 90% (non-condensing) Non-operating: 5% to 90% (non-condensing)		
Altitude	0,000 ft (3) Operating: 0 to 10,000 ft (3) Non-operating: 0 to 50,000 ft (15		
	Microsoft Windows XP	Microsoft Windows Vista	
Configuration Utility ⁵	 Microsoft Windows XP Wireless Network Connection Manager Intel PROSet for Microsoft Windows XP (required for Cisco Compatible Extensions support) 	 Microsoft Windows Vista Wireless Network Connection Manager. Intel IHV extensions for Windows Vista available to support Cisco Compatible Extensions. 	
	driver release for updates on supported security features and the security features are appreciated and the security associated and the security associated and the security associated as the security as the security associated as the security associated as the security as the security associated as the security associated as the security as	res.	

- 2. Maximum output power may vary by country according to local regulations.
- 3. In Power Save Polling mode and on battery power.
- 4. Receiver sensitivity is measured at a packet error rate of 8% for 802.11b (CCK modulation) and a packet error rate of 10% for 802.11a/g (OFDM modulation).
- 5. WLAN supplier's client utility is required for Cisco Compatible Extensions support with Microsoft Windows XP. WLAN may also compatible with certain third-party software supplicants. WLAN supplier IHV extensions required for Cisco Compatible Extensions support for Microsoft Windows Vista.

LSI 56K International SoftModem PCI Express x1 Card

Data Transmission	Technology speeds: 56,000 Kbps maximum downstream data, controllerless
	Note: 56 Kbps technology refers to download speeds only and requires compatible modems at server sites. Other conditions may limit modem speed. FCC limitations allow a maximum of 53 Kbps during download transmissions.
Data Speeds	(Upload only) 33,600/31,200/28,800/26,400/21,600/19,200/ 16,800/14,400/12,000/9,600/7,200/4,800/2,400/1,200/300
Data Standards	ITU-T V.90, ITU-T, ITU-T V.34, V.44, V.42, V.42bis21, V.32bis, Bell 212A, and Bell 103
Fax Speeds	14,400/12,000/9,600/7,200/4,800/2,400/1,200/300 b/
Fax Mode Capabilities	ITU-T T.31 class 1 FAX, V. 17, V.29, V.27ter, and V.21 Channel 2
Error Correction and Data Compression	V.44, 42bis, V.42 and MNP2-5
Power Management	PCI Bus Power Management Interface Specification (PCI-PM) Revision 1.2, Appendix A. D0, D3hot, and D3cold. Wake on Ring state when in D3cold. If the power management event (PME) feature is enabled in D3cold, a modem can wake the system via WAKE# (WAKEN) or beacon. Meets PCI Express 1.1 standard.
Upgradeability	Driver upgradeable for future enhancements
Video	ITU-T V.80 video ready interface
	TIA/EIA 602 standard AT command set
Other	Integrated DTE interface with speeds of up to 115.2 Kbps, parallel 16550a UART-compatible interface
	Optional ring wakeup signal
Operating Temperature	32° to 158° F (0° to 70° C)
Operating Humidity	20% to 90%, non-condensing
Power	Requires a 3.3-V auxiliary power rail on PCI express bus
	Uses only one PCI express load (i.e., one grant/request pair), one shared IRQ, one electrical load
Chipset	LSI SV92EX - Integrated PCI interface with 3.3-V tolerant buffers and CardBus support

Technical Specifications - Communications

Dimensions (L X H)	Complies with PCI express low profile specifications-6.7 x 2.3 in (17.0 x 5.8 cm) and supports high- and low-profile brackets
Connection	Single RJ-11 connector
Other Features	Digital line protection, call progress monitoring via on-board piezo device, support for high profile and low profile brackets, PnP ID support
Safety	UL recognized to UL 1950, 3rd edition (U.S. and Canada); IEC 950 (TUV, NEMKO, DEMKO, SEMKO); CE Mark, EC 950 (TUV, NEMKO, DEMKO, SEMKO, CE mark
EMC	FCC Part 15, IC ES003, EN 55022, 3rd edition, EN 55024, annex A, EN 61000-4-6, EN 61000-4-8
Telecom	FCC Part 68, IC-CS-03 (Canada); Worldwide PTT approvals Not available in Korea or the Republic of South Africa.
Other	The SV92EX device is packaged in a 32-pin micro leadless chip carrier (MLCC). The SV92EX is fully compliant with the PCI Express revision 1.1 specification. WHQL approved; ASPM compliant.

Technical Specifications - Graphics

Intel Gra	phics Media	Accelerator	(GMA) 4500
	P11163 1 16414	110000101000	

inter di apints rieula	ALLEICIALUI	(UPIA) 4300					
3D/2D Controller	Microsoft DirectX [®] 10 based with support for Pixel Shader 3.0						
VGA Controller	Integrated						
DisplayPort	Integrated, Multimode capable; supports HDCP						
Bus Type	PCI Express™	x16					
RAMDAC	Integrated, 35	Integrated, 350 MHz					
Memory	Graphics memory is shared with system memory. Graphics memory usage varies depending on the amour of system memory installed, BIOS settings, operating system, and system load. 32 MB is pre-allocated for graphics use at system boot time. Additional memory can be allocated at boot time by the BIOS for PAVP (Protected Audio Video Playback) support for playback of protected video content. For Vista, use of PAVP heavy mode preallocates an additional 96MB. Additional memory is allocated for graphics as needed using Intel's Dynamic Video Memory Technology (DVMT), to provide an optimal balance between graphics and system memory use.						
	Total S	ystem Memory	, Pr	e-Allocated (M	B)	DVMT (M	IB)
		.5GB	,	32	_,	128	
Windows XP Memory		1.0GB		32		512	
Usage		1.5GB		32		768	
	2.0)GB & more		32		1024	
	Assumes Man	agement Engir	ne, VT-d enabled a	and other men	nory allocated f	or other BIOS us	sage
	System Memory	PVAP	Avail System Memory (MB)	Total Avail GFX Memory (MB)	Dedicated Video Memory (MB)		Shared System Memory (MB)
	1 GB	Lite	952	252	32	96	124
	1 00	Heavy	856	294	122	6	166
Windows Vista Memory	2 GB	Lite	1976	764	32	96	636
Usage	2 00	Heavy	1880	806	122	6	678
osuge	4 GB	Lite	4024	1759	32	96	1631
		Heavy	3928	1759	122	6	1631
	6 GB	Lite	6072	1759	32	96	1631
		Heavy	5976	1759	122	6	1631
	8 GB	Lite	8120	1759 1759	32	96	1631
		Heavy	8024		122	6	1631
HW Video Decode	Hardware Acc Paranoid) mo		le for MPEG2 enc	rypted video; s	Support for PAV	P Lite (default)	and Heavy (or
Maximum Color Depth	32 bits/pixel						
Maximum Vertical Refresh Rate	85 Hz at up to	0 1920x1440, 7	5 Hz at 2048x15	36. Varies with	mode and conf	iguration. See t	able below.
Multi-display Support	on the back p	lane of the syst	t monitor support tem board and pr to DVI-D adapter.	esented as pa			Port integrated es. DVI supportec
Graphics/Video API Support	Microsoft Dire	ectX® 10, Open(GL® 1.5 (OpenGL®	2.0 available i	n a driver updat	e)	
				Мах	ximum Refresh I	Rate (Hz)	
Resolutions Supported	Resolution		Analog Co			al Connection	
		540x480	j ~	85		60	
		300x600		85		60	
		024x768		85		60 60	
	I			60		00	

Technical Specifications - Graphics

1280x720	85	60
1280x1024	85	60
1440x900	75	60
1600x1200	85	60
1680x1050	75	60
1920x1080	85	60-R
1920x1200	85	60-R
1920x1440	85	N/A
2048x1536	75	N/A
2560x1600	N/A	60*
and the standard state of the s	In the second sectors	

* Only supported when using a DisplayPort connection Note: Other resolutions may be available but are not recommended as they may not have been tested and

qualified by HP
Note:
60-R denotes reduced blanking timings are used on single-link DVI connections and may be used with othe digital connections

NVIDIA Quadro NVS 290 Graphics Card

Bus Type	PCI Express x16; low profile	PCI Express x1, low profile
Memory	256 MB 400MHz DDR2 SDRAM unified frame buff	er, Z-buffer and Texture storage
Connector	Single high-density DMS-59 Flex Connector	
Dimensions	Low-profile, 2.586 x 6.6 in (6.57 x 16.76 cm)	
Multi-Monitor support	Dual monitor support	
RAMDAC	Integrated dual 400MHz	
Maximum Pixel Clock	350-MHz	
Overlay planes	One 16-bit video overlay plane	One 1-bit video overlay plan
High Definition Video Processor (HDVP)	Full screen, full frame video playback of HDTV ar DVD ready motion compensation for MPEG-2 Independent hardware color controls for video of Hardware color space conversion (YUV 4:2:2 and IDCT motion compensation 5-tap horizontal by 3-tap vertical filtering 8:1 up/down scaling	overlay
	Specification	Description
	Description	G86-825
Board Configuration		400 MU-
-	Core Clock	460-MHz
-	Core Clock Memory Clock	460-MHz 400-MHz
-		
Display resolution support	Memory Clock Frame Buffer Dual integrated analog display controllers suppo 85Hz on both displays or dual digital displays at	400-MHz 256-MB DDR2, 64-bit wide orting up to two analog displays at 2048x1536 @
-	Memory Clock Frame Buffer Dual integrated analog display controllers suppo 85Hz on both displays or dual digital displays at NVIEW advanced multi-display desktop and appl	400-MHz 256-MB DDR2, 64-bit wide orting up to two analog displays at 2048x1536 @ 1920x1200 (single-link).
Display resolution support	Memory Clock Frame Buffer Dual integrated analog display controllers suppo 85Hz on both displays or dual digital displays at NVIEW advanced multi-display desktop and appl Microsoft Windows	400-MHz 256-MB DDR2, 64-bit wide orting up to two analog displays at 2048x1536 @ 1920x1200 (single-link).
Display resolution support Color planes	Memory Clock Frame Buffer Dual integrated analog display controllers suppo 85Hz on both displays or dual digital displays at NVIEW advanced multi-display desktop and appl Microsoft Windows 32-bit color buffer	400-MHz 256-MB DDR2, 64-bit wide orting up to two analog displays at 2048x1536 @ 1920x1200 (single-link).

Technical Specifications - Graphics

	Resolution	Maximum Refresh Rate		
		Analog Connection	Digital Connection	
	640x480	85	60	
	800x600	85	60	
	1024x768	85	60	
	1280x720	85	60	
	1280x1024	85	60	
	1440x900	75	60	
	1600x1200	85	60	
Decolutions Currented	1680x1050	75	60	
Resolutions Supported	1920x1080	85	60-R	
	1920x1200	85	60-R	
	1920x1440	85	N/A	
	2048x1536	75	N/A	
	2560x1600	N/A	N/A	
	qualified by HP Note:	able but are not recommended as a single but are not recommended as a single but are used on single-link D		

NVIDIA Quadro NVS 295 Graphics Card

•	•
Form Factor	2.731 inches (H) × 6.600 inches (L), Half-Height
Graphics Controller	NVIDIA Quadro NVS 295 Graphics Board
Bus Type	PCI Express x16, Generation 2.0
Memory	256 MB GDDR3 SDRAM unified graphics memory
Connectors	2 DisplayPort Comes with 2 DisplayPort to VGA Adapters Note: When purchased as an after-market option, this comes instead with 2 DisplayPort to DVI-D adapters
Maximum Resolution	Two DisplayPort outputs drive two digital displays up to 2560 x 1600
Display Output	Drives DisplayPort enabled digital displays at resolutions up to 2560 × 1600 at 60 Hz with reduced blanking Drives DVI enabled digital displays at resolutions up to 1920 × 1200 at 60 Hz with reduced blanking (through DisplayPort to DVI-D (single link) cable)
Supported Graphics APIs	OpenGL 3.0 DirectX 10.0

Technical Specifications - Graphics

NVIDIA NVS 300 Graphics Card

Form Factor	PCI Express x16 (generation 2.0) Low Profile, half length, 2.3" x 6.6" Full height bracket utilized when configured to CMT or MT
Graphics Controller	Nvidia GT218 GPU
Memory Frame Buffer	512MB DDR3, 64-bit wide
Output Connectors	Single DMS-59 connector Supports dual analog displays with included DMS-59 to dual VGA Y cable. Supports dual DVI displays with an optional DMS59 to dual DVI cable.
Core Clock	520MHz
Memory Clock	790MHz
Supported Graphics APIs	OpenGL 3.3 support in hardware DirectX 10.0 support in hardware

Display Resolutions and Refresh Rates

NOTE: other resolutions may be available but are not recommended as they may not have been tested and qualified by HP

Resolution	Maximum Refresh Rate (Hz)		
	Analog	Digital	
640 x 480	85	60	
800 x 600	85	60	
1024 x 768	85	60	
1280 x 720	85	60	
1280 x 1024	85	60	
1440 x 900	75	60	
1600 x 1200	85	60	
1680 x 1050	75	60	
1920 x 1080	85	60-R	
1920 x 1200	85	60-R	
1920 x 1440	85	N/A	
2048 x 1536	75	N/A	

NOTE: 60-R denotes reduced blanking timings are used on single link DVI connections and may be used with other digital connections

NVIDIA GeForce 310 Graphics Card

Bus type	PCI Express (x16 lanes)			
Board display options	Supports two displays via the DisplayPort and DVI connectors			
	Specification	Description		
	Graphics Chip	RV620		
Board configuration	Core clock	750 MHz		
	Memory clock	500 MHz		
	Frame buffer	512 MB DDR3, 64 bit wide		
Audio Support (through HDM only)	$^{ m I}$ Integrated HD Audio codec supports linear PCM and Dolby $^{ m e}$ Digital (7.1) audio formats for HDMI output			
Core power	22 W (max)			
Dimensions (H × D)	2.71 in x 6.60 in 68.90 mm x 167.65 mm			
Weight	0.30 lb (134.3 g)			
Maximum vertical refresh rate	85 Hz			

Technical Specifications - Graphics

Display support	Integrated 400 MHz RAMDAC						
Display max resolution	2560 x 1600 digital, 2048 x 1536	2560 x 1600 digital, 2048 x 1536 analog					
	Resolution	solution Maximum Refresh Rate (Hz)					
		Analog Connection	Digital Connection				
	640x480	85	60				
	800x600	85	60				
	1024x768	85	60				
	1280x720	85	60				
	1280x1024	85	60				
	1440x900	75	60				
	1600x1200	85	60				
	1680x1050	75	60				
Supported Resolutions	1920x1080	85	60-R				
	1920x1200	85	60-R				
	1920x1440	85	N/A				
	2048x1536	75	N/A				
	2560x1600	N/A	60*				
	Note: Other resolutions may be available but are not recommended as the may not have been tested and qualified by HP Note: 60-R denotes reduced blanking timings are used on single-link DVI connections and may be used with other digital connections						
Option Kit Contents	NVIDIA GeForce 310 DP PCIe x16 Graphics Cardwith full height bracket attached DVI to VGA Adapter Software CD with graphics drivers Low profile bracket to convert the card for use in a low profile chassis Warranty documentation						
Compliance Standards	EMC Emissions		EMC Immunity				
	FCC Part 15, Subpart B - Unintentional Radiators, CISPR 24:1997/EN 55024:1998 - Information Class B Computing Devices for Home & Office Use Technology Equipment - Immunity Characteristics CISPR22: 1997/EN 55022:1998 - Class B - Limits - Limits and Methods of Measurement and methods of measurement of radio disturbance characteristics of Information Technology Equipment Canadian Standard ICES-003 is equivalent to CISPR22 Taiwanese Standard BSMI Japanese VCCI Australian C-Tick Korean (MIC)						

Technical Specifications - Graphics

ATI Radeon HD 4550 Graph	ics Card	
Bus type	PCI Express x16	
Maximum vertical refresh rate	85 Hz	
Display support	Integrated 400 MHz RAMDAC	
Display max resolution	1900 x 1200 digital, 2048 x 1536 analog	
Board display options	Supports two displays via included DMS-59 to o to dual DVI cable kit part number: DL139A. 4-pi	lual VGA cable or 2 DVI monitors via optional DMS-5 n mini-DIN S-video connector for TV output
	Specification	Description
	Graphics Chip RV710	
Board configuration	Core clock 600 MHz	
	Memory clock 800 MHz	
	Frame buffer 512 MB DDR3, 64 bit	wide
Languages supported		d, Chinese Traditional, Czechoslovakian, Danish, Hungarian, Italian, Japanese, Korean, Norwegian,
	Polish, Portuguese, Russian, Spanish, Swedish,	Thai, Turkish
	Polish, Portuguese, Russian, Spanish, Swedish, [•] EMC Emissions	Thai, Turkish EMC Immunity
	· · · · · · · · ·	EMC Immunity CISPR 24:1997/EN 55024:1998 – Information Technology Equipment – Immunity Characteristics – Limits and Methods of
Compliance standards	EMC Emissions FCC Part 15, Subpart B – Unintentional Radiators, Class B Computing Devices for Home	EMC Immunity CISPR 24:1997/EN 55024:1998 – Information Technology Equipment – Immunity Characteristics – Limits and Methods of Measurement
Compliance standards	EMC Emissions FCC Part 15, Subpart B – Unintentional Radiators, Class B Computing Devices for Home & Office Use CISPR22: 1997/EN 55022:1998 – Class B – Limit and methods of measurement of radio disturbance characteristics of Information	EMC Immunity CISPR 24:1997/EN 55024:1998 – Information Technology Equipment – Immunity Characteristics – Limits and Methods of Measurement
Compliance standards	EMC Emissions FCC Part 15, Subpart B – Unintentional Radiators, Class B Computing Devices for Home & Office Use CISPR22: 1997/EN 55022:1998 – Class B – Limit and methods of measurement of radio disturbance characteristics of Information Technology Equipment Canadian Standard ICES-003 is equivalent to	EMC Immunity CISPR 24:1997/EN 55024:1998 – Information Technology Equipment – Immunity Characteristics – Limits and Methods of Measurement
Compliance standards	EMC Emissions FCC Part 15, Subpart B – Unintentional Radiators, Class B Computing Devices for Home & Office Use CISPR22: 1997/EN 55022:1998 – Class B – Limit and methods of measurement of radio disturbance characteristics of Information Technology Equipment Canadian Standard ICES-003 is equivalent to CISPR22	EMC Immunity CISPR 24:1997/EN 55024:1998 – Information Technology Equipment – Immunity Characteristics – Limits and Methods of Measurement
Compliance standards	EMC Emissions FCC Part 15, Subpart B – Unintentional Radiators, Class B Computing Devices for Home & Office Use CISPR22: 1997/EN 55022:1998 – Class B – Limit and methods of measurement of radio disturbance characteristics of Information Technology Equipment Canadian Standard ICES-003 is equivalent to CISPR22 Taiwanese Standard BSMI	EMC Immunity CISPR 24:1997/EN 55024:1998 – Information Technology Equipment – Immunity Characteristics – Limits and Methods of Measurement

Technical Specifications - Graphics

		Maximu	ım Refresh Rate (Hz)
Resolutions Supported	Resolution	Analog Connection	Digital Connection
	640x480	85	60
	800×600	85	60
	1024x768	85	60
	1280x720	85	60
	1280x1024	85	60
	1440x900	75	60
	1600x1200	85	60
	1680x1050	75	60
	1920x1080	85	60-R
	1920x1200	85	60-R
	1920x1440	85	N/A
	2048x1536	75	N/A
	2560x1600	N/A	N/A

Note:

Other resolutions may be available but are not recommended as they may not have been tested and qualified by HP

Note:

60-R denotes reduced blanking timings are used on single-link DVI connections and may be used with other digital connections

ATI Radeon HD 4650 Graphics Card

Bus type	PCI Express x16
Maximum vertical refresh rate	85 Hz
Display support	Integrated 400 MHz RAMDAC
Display max resolution	2560 x 1600 digital, 2048 x 1536 analog

Technical Specifications - Graphics

		Maximum I	Refresh Rate (Hz)
Resolutions Supported	Resolution	Analog Connection	Digital Connection
	640x480	85	60
	800×600	85	60
	1024x768	85	60
	1280x720	85	60
	1280x1024	85	60
	1440x900	75	60
	1600x1200	85	60
	1680x1050	75	60
	1920x1080	85	60-R
	1920x1200	85	60-R
	1920x1440	85	N/A
	2048x1536	75	N/A
	2560x1600	N/A	60*
	* Only supported when using a du	al-link DVI or DP connection	
	Note: Other resolutions may be availab qualified by HP	le but are not recommended as t	hey may not have been tested and
	Note: 60-R denotes reduced blanking ti other digital connections	mings are used on single-link DV	I connections and may be used with
Board display options	Supports two displays via i	ncluded two DisplayPort and on	e Dual Link DVI-I connectors.
	Specification	Des	cription
	Graphics Chip	RV635	
Board configuration	Core clock	725 MHz	
	Memory clock	500 MHz	
	Frame buffer	1 GB DDR3, 128 bit wide	
Core power	56 W		

Technical Specifications - Graphics

Board display options	Supports two displays via included two Display	Port and one Dual Link DVI-I connectors.
	EMC Emissions	EMC Immunity
Board configuration	FCC Part 15, Subpart B - Unintentional Radiators Class B Computing Devices for Home & Office Use CISPR22: 1997/EN 55022:1998 - Class B - Limits and methods of measurement of radio disturbance characteristics of Information Technology Equipment Canadian Standard ICES-003 is equivalent to CISPR22 Taiwanese Standard BSMI Japanese VCCI Australian C-Tick Korean (MIC)	Technology Equipment - Immunity Characteristics - Limits and Methods of

HP ADD2 SDVO DVI-D Out PCI Express x1 Adapter Card

	•	•				
Form Factor	Low-profile card					
DVI-D Connector	Digital connectio	n only				
Dual Head Support	Yes, when used v	vith the integra	ated VGA connecto	or		
Display Devices Supported	HP L1740 HP L1940T HP L2045W HP LP1965 Note: These graphics a standards	dapters offer c	optimal performan	ce with any disp	play that meets a	applicable VES
Color Depth	All modes suppo	rt 8-bpp, 16-bj	pp, and 24-bpp col	or depths		
Host Interface Connector	Mechanically con Complies with th	•	I-E standard nd Intel Serial Digit	al Video Outpu:	t (SDVO) specific	ations
Dot Clock	165 MHz maximu	Im				
Display Modes	Supports display table.	modes that re	quire up to 165-M	Hz bandwidth o	on the link, as sh	own in the fol
	Resolu	ıtion	60-Hz LCD	60-Hz	75-Hz	85-Hz
	Blank	king	5% reduced	GTF	GTF	GTF
	640 x 480	VGA	Yes	Yes	Yes	Yes
Resolutions Supported	800 x 600	SVGA	Yes	Yes	Yes	Yes
	1024 x 768	XGA	Yes	Yes	Yes	Yes
	1280 x 1024	SXGA	Yes	Yes	No	No
	1200 × 1024	5/(6/(1	

HP DisplayPort to DVI-D Adapter

Connectors	DisplayPort and DVI-D single link connector
Adapter length	7.5 in (19.0 cm)
Adapter weight	.10 lbs (.05 kg)

60

60

60-R

60-R

Technical Specifications - Graphics

HP DisplayPort to VGA Ada	pter	
Connectors	DisplayPort and VGA connector	
Adapter length	8 in (20 cm)	
Adapter weight	.1 lbs (.06 kg)	
Maximum vertical refresh rate	85 Hz	
Display support	162 MHz RAMDAC	
Display max resolution	1600x1200	
Resolutions Supported	Resolution	Max refresh rate
	640x480	85
	800x600	85
	1024x768	85
	1280x720	85
	1280x1024	85

1600x1200

1680x1050

1920x1080

1920x1200

Other resolutions may be available but are not recommended as they may not have been tested and qualified by HP. Using the HP DisplayPort to VGA Adapter may require an update to the graphics driver installed on your system. To install the most up-to-date graphics driver go to: www.hp.com.

60-R denotes reduced blanking timings are used. Not all monitors support reduced blanking timing.

Note:

Note:

DA - 13424 Worldwide QuickSpecs — Version 28 — 10/19/2011

Technical Specifications - Hard Drives

160-GB 2.5" Hard Disk Drive

Capacity	160,041,885,696 bytes
Rotational Speed	7,200 rpm
Interface	Serial ATA (SATA)
Synchronous Transfer Rate (Maximum)	Up to 3 GB/s
Buffer Size	8 MB
Logical Blocks	312,581,808
Seek Time (typical reads,	Single Track: 2.0 ms
includes controller overhead,	Average: 12 ms
including settling)	Full-Stroke: 22 ms
Height (nominal)	0.074 10 5
neight (norminal)	0.374 in/9.5 mm
Width (nominal)	0.374 in/9.5 mm Media diameter: 2.5 in/63.5 mm

250-GB 2.5" Hard Disk Drive

Capacity	250,059,350,016 bytes
Rotational Speed	7,200 rpm
Interface	Serial ATA (SATA)
Synchronous Transfer Rate (Maximum)	Up to 3 GB/s
Buffer Size	8 MB
Logical Blocks	488,397,168
Seek Time (typical reads, includes controller overhead,	Single Track: 2.0 ms
including settling)	Average: 12 ms
including sections,	Full-Stroke: 22 ms
Height (nominal)	0.374 in/9.5 mm
Width (nominal)	Media diameter: 2.5 in/63.5 mm

Technical Specifications - Hard Drives

160-GB 3.5" Hard Disk Driv	e
Capacity	160,041,885,696 bytes
Rotational Speed	7,200 rpm
Interface	Serial ATA (SATA)
Synchronous Transfer Rate (Maximum)	Up to 3 GB/s
Buffer Size	8 MB
Logical Blocks	312,581,808
Seek Time (typical reads,	Single Track: 0.9 ms
includes controller overhead,	Single Track: 0.9 ms Average: 9.3 ms
	-
includes controller overhead,	Average: 9.3 ms
includes controller overhead, including settling)	Average: 9.3 ms Full-Stroke: 18 ms

250-GB 3.5" Hard Disk Drive

Capacity	250,059,350,016 bytes
Rotational Speed	7,200 rpm
Interface	Serial ATA (SATA)
Synchronous Transfer Rate (Maximum)	Up to 3 GB/s (limited by the system SATA controller)
Buffer Size	8 MB
Logical Blocks	488,397,168
Seek Time (typical reads,	Single Track: 1.0 ms
includes controller overhead,	Average: 8.5 ms
· · · · · · · · · · · · · · · · · · ·	-
includes controller overhead,	Average: 8.5 ms
includes controller overhead, including settling)	Average: 8.5 ms Full-Stroke: 18 ms
includes controller overhead, including settling) Height (nominal)	Average: 8.5 ms Full-Stroke: 18 ms 1 in/2.54 cm

Technical Specifications - Hard Drives

320-GB 3.5" Hard Disk Drive			
Capacity	320,069,031,690 bytes		
Rotational Speed	7,200 rpm		
Interface	Serial ATA (SATA)		
Synchronous Transfer Rate (Maximum)	Up to 3 GB/s		
Buffer Size	8 MB		
Logical Blocks	625,142,448		
Seek Time (typical reads,	Single Track: 1.0 ms		
includes controller overhead,	Average: 8.5 ms		
including settling)	Full-Stroke: 18 ms		
Height (nominal)	1 in/2.54 cm		
Width (nominal)	Media diameter: 3.5 in/8.89 cm		
	Physical size: 4 in/10.2 cm		
Operating Temperature	41° to 131° F (5° to 55° C)		

500-GB 3.5" Hard Disk Drive

Capacity	500,107,862,016 bytes	
Rotational Speed	7,200 rpm	
Interface	Serial ATA (SATA)	
Synchronous Transfer Rate (Maximum)	Up to 3 GB/s (limited by the system SATA controller)	
Buffer Size	16 MB	
Logical Blocks	976,773,168	
• • • • • • • •		
Seek Time (typical reads,	Single Track: 2.0 ms	
includes controller overhead,	Single Track: 2.0 ms Average: 11 ms	
· · · · · · · · · · · · · · · · · · ·	-	
includes controller overhead,	Average: 11 ms	
includes controller overhead, including settling)	Average: 11 ms Full-Stroke: 21 ms	
includes controller overhead, including settling) Height (nominal)	Average: 11 ms Full-Stroke: 21 ms 1 in/2.54 cm	

Technical Specifications - Hard Drives

160-GB 10,000 rpm Hard Disk Drive

· •		
Capacity	160,041,885,696 bytes	
Rotational Speed	10,000 rpm	
Interface	Serial ATA (SATA)	
Synchronous Transfer Rate (Maximum)	Up to 3 GB/s (limited by the system SATA controller)	
Buffer Size	16 MB	
Logical Blocks	312,581,808	
Seek Time (typical reads,	Single Track: 0.3 ms	
includes controller overhead, including settling)	Average: 4.6 ms	
	Full-Stroke: 10.2 ms	
Height (nominal)	1 in/2.54 cm	
Width (nominal)	Media diameter: 3.5 in/8.89 cm	
	Physical size: 4 in/10.2 cm	
Operating Temperature	41° to 131° F	
	5° to 55° C	

64-GB 2.5" Solid State Drive

Capacity	64 GB		
Interface	Serial ATA (SATA)		
Architecture	Multi Level Cell (MLC) NAND Flash with wear leveling 10 channel controller		
Internal transfer rate	Write speed Up to 220 MB/s		
	Read speed Up to 120 MB/s		
Host transfer rate	Ultra DMA mode Up to 150 MB/s		
Power	DC power requirement 5 VDC 5%-100 mV ripple p-p		
rowei	Total power consumption <1.12Watt		
Dimensions (W \times H \times D)	2.74 x 0.37 x 4 in/6.98 x 0.95 x 10.2 cm		
Weight	0.14 lb/65 g		
	Operating Temperature : 32° to 158° F (0° to 70° C)		
Environmental	Relative Humidity: 5% to 95%		
(all conditions, non-condensing)	Maximum Wet Bulb 84° F (29° C) Temperature (operating)		

Note:

For solid state disk drives, GB means 1 billion bytes. 16GB is the unformatted capacity of this drive before a portion of the drive is reserved for flash management features. Actual capacity varies by content and will be less than 15.8GB.

Technical Specifications - Hard Drives

80-GB 2.5" Solid State Drive

Capacity	80-GB		
Interface	Serial ATA (SATA)		
Architecture	Multi Level Cell (MLC) NAND Flash with wear leveling 10 channel controller		
Dimensions (W x H x D)	2.74 x 0.37 x 4 in/6.98 x 0.95 x 10.2 cm		
Weight	0.18 lb/80 g		
	Sustained Sequential Read: Up to 250 MB/s		
Bandwidth Performance	Sustained Sequential Write: Up to 70 MB/s		
Danuwiuth Perior mante	Random Read: Up to 35K IOPs		
	Random Write: Up to 6.6K IOPs		
Latency	Read: 65-ms		
	Write: 85-ms		
Power	DC power requirement 5 VDC 5%-100 mV ripple p-p		
Fuwer	Total power consumption 0.15W (active); 0.075W (idle)		
Useful Drive Life	35TB written, up to 20GB/day for 5 years		
	Operating Temperature : 32° to 158° F (0° to 70° C)		
Environmental	Relative Humidity: 5% to 95%		
(all conditions, non-condensing	Maximum Wet Bulb 54° F (29° C) Temperature (operating)		
	Shock: 1,500 G/0.5-ms		

Note:

For solid state disk drives, GB means 1 billion bytes. 16GB is the unformatted capacity of this drive before a portion of the drive is reserved for flash management features. Actual capacity varies by content and will be less than 15.8GB.

Technical Specifications - Input Devices

HP USB Standard Keyboard

	Keys	104, 105, 106, 107, 109 layout (depending upon country)	
Physical characteristics	Dimensions (L x W x H)	18.0 x 6.4 x 0.98 in 45.8 x 16.3 x 2.5 cm	
	Weight	2 lb 0.9 kg	
	Operating voltage	+ 5VDC ± 5%	
	Power consumption	50-mA maximum (with three LEDs ON)	
Electrical	System interface	USB Type A plug connector	
	ESD	CE level 4, 15-kV air discharge	
	EMI – RFI	Conforms to FCC rules for a Class B computing device	
	Microsoft [®] PC 99 – 2001	Functionally compliant	
	Languages	38 available	
	Keycaps	Low-profile design	
	Switch actuation	55-g nominal peak force with tactile feedback	
	Switch life	20 million keystrokes (using Hasco modified tester)	
Mechanical	Switch type	Contamination-resistant switch membrane	
	Key-leveling mechanisms	For all double-wide and greater-length keys	
	Cable length	6 ft (1.8 m)	
	Microsoft PC 99 –2001	Mechanically compliant	
	Acoustics	43-dBA maximum sound pressure level	
	Operating temperature	50° to 122° F (10° to 50° C)	
	Non-operating temperature	-22° to 140° F (-30° to 60° C)	
	Operating humidity	10% to 90% (non-condensing at ambient)	
	Non-operating humidity	20% to 80% (non-condensing at ambient)	
Environmental	Operating shock	40 g, six surfaces	
Environmental	Non-operating shock	80 g, six surfaces	
	Operating vibration	2-g peak acceleration	
	Non-operating vibration	4-g peak acceleration	
	Drop (out of box)	26 in (66 cm) on carpet, six-drop sequence	
	Drop (in box)	42 in (107 cm) on concrete, 16-drop sequence	
Approvals	UL, CSA, FCC, CE Mark, TUV, TUV	GS, VCCI, BSMI, C-Tick, MIC	
Ergonomic compliance	ANSI HFS 100, ISO 9241-4, and TUVGS		

Technical Specifications - Input Devices

Kit contents	Keyboard	Installation Guide
Rit contents	Warranty Card	Safety and Comfort Guide

HP PS/2 Standard Keyboard

	Keys	104, 105, 106, 107, 109 layout (depending upon country)
Physical characteristics	Dimensions (L × W × H)	18.0 x 6.4 x 0.98 in 45.8 x 16.3 x 2.5 cm
	Weight	2 lb 0.9 kg minimum
	Operating voltage	+ 5VDC ± 5%
	Power consumption	50-mA maximum (with three LEDs ON)
Electrical	System interface	PS/2 6-pin mini din connector
	ESD	CE level 4, 15-kV air discharge
	EMI – RFI	Conforms to FCC rules for a Class B computing device
	Microsoft® PC 99 – 2001	Functionally compliant
	Languages	38 available
	Keycaps	Low-profile design
	Switch actuation	55-g nominal peak force with tactile feedback
	Switch life	20 million keystrokes (using Hasco modified tester)
Mechanical	Switch type	Contamination-resistant switch membrane
	Key-leveling mechanisms	For all double-wide and greater-length keys
	Cable length	6 ft 1.8 m
	Microsoft PC 99 –2001	Mechanically compliant
	Acoustics	43-dBA maximum sound pressure level
	Operating temperature	50° to 122° F (10° to 50° C)
	Non-operating temperature	-22° to 140° F (-30° to 60° C)
	Operating humidity	10% to 90% (non-condensing at ambient)
	Non-operating humidity	20% to 80% (non-condensing at ambient)
Environmental	Operating shock	40 g, six surfaces
	Non-operating shock	80 g, six surfaces
	Operating vibration	2-g peak acceleration
	Non-operating vibration	4-g peak acceleration
	Drop (out of box)	26 in (66 cm) on carpet, six-drop sequence
	Drop (in box)	42 in (107 cm) on concrete, 16-drop sequence

Technical Specifications - Input Devices

Approvals	UL, CSA, FCC, CE Mark, TUV, TUV GS, VCCI, BSMI, C-Tick, MIC	
Ergonomic compliance	ANSI HFS 100, ISO 9241-4, and TUVGS	
Kit contents	Keyboard Installation Guide	
Rit contents	Warranty Card	Safety and Comfort Guide

HP USB SmartCard Keyboard

	Keys	104, 105, 106, 107, 109 layout (depending upon country)	
	Form factor	USB basic Smart Card keyboard	
Physical characteristics	Colors	Carbonite/Silver	
	Dimensions (H \times W \times D)	18.2 x 6.3 x 1.3 in 46.3 x 16.1 x 3.3 cm	
	Weight	2 lb (0.9 kg) minimum	
	Operating voltage	+ 5VDC ± 5%	
	Power consumption	100-mA maximum (with four LEDs ON)	
Electrical	System interface	USB Type A plug connector	
	ESD	CE level 4, 15-kV air discharge	
	EMI - RFI	Conforms to FCC rules for a Class B computing device	
	Microsoft PC 99 - 2001	Functionally compliant	
	Languages	30+ available	
	Keycaps	Low-profile design	
	Switch actuation	55 g nominal peak force with tactile feedback	
	Switch life	20 million keystrokes (using Hasco modified tester)	
Mechanical	Switch type	Contamination-resistant membrane	
	Key-leveling mechanisms	For all double-wide and greater-length keys	
	Cable length	6 ft (1.8 m)	
	Microsoft PC 99 - 2001	Mechanically compliant	
	Acoustics	43-dBA maximum sound pressure level	
	Operating temperature	50° to 122° F (10° to 50° C)	
	Non-operating temperature	-22° to 140° F (-30° to 60° C)	
	Operating humidity	10% to 90% (non-condensing at ambient)	
	Non-operating humidity	20% to 80% (non-condensing at ambient)	
Environmental	Operating shock	40 g, six surfaces	
Liivii Uliileitat	Non-operating shock	80 g, six surfaces	
	Operating vibration	2-g peak acceleration	
	Non-operating vibration	4-g peak acceleration	
	Drop (out of box)	26 in (66 cm) on carpet, six-drop sequence	
	Drop (in box)	42 in (107 cm) on concrete, 16-drop sequence	
	Support	All ISO 7816 smart cards	
	Interface	Reads from and writes to all ISO7816-1, 2, 3, 4 memory and microprocessor smart cards (T=0, T=1)	
	Chipset	SCM STCII	
	Standard APIs supported	PC/SC, EMV2000, SET	

Technical Specifications - Input Devices

	Power	USB Port Short circuit detection (protect Power supply compliant with IS Supports 3-V and 5-V cards	
SMARTCARD function	Power consumption	250-mA maximum draw (50 mA for the keyboard with three LEDs ON and 200-mA maximum startup current using a high-current, 60-mA smart card)	
	Communication	From card	Programmable from 9,600 baud to 115,200 baud
		From computer	Up to 38,400 baud
	I andina machaniam	Contact device	Friction contact
	Landing mechanism	Card insertions rating	Up to 100,000 insertion cycles
	Interface modes	USB communications through USB port SCM protocol Automatic card insertion/removal detection	
	Reader performance interface	USB connection	
	Electro-magnetic standards	Europe	89/336/CEE guideline
		USA	USAFCC part 15

HP USB & PS2 Washable Keyboard

Physical Characteristics	Keys	104, 105, 106, 107, 109 layout (depending upon country)
	Dimensions (L x W x H)	18.0 x 6.4 x 0.98 in 45.8 x 16.3 x 2.5 cm
	Weight	2 lb (0.9 kg) minimum
Electrical	Operating voltage	+ 5VDC ±5%
	Power consumption	50-mA maximum (with three LEDs ON)
	System interface	USB Type A plug connector
	ESD	CE level 4, 15-kV air discharge
	EMI - RFI	Conforms to FCC rules for a Class B computing device
	Microsoft® PC 99 - 2001	Functionally compliant
Mechanical	Keycaps	Stepped -profile design
	Switch actuation	55-g nominal peak force with tactile feedback
	Switch life	20 million keystrokes
	Switch type	Contamination-resistant switch membrane
	Key-leveling mechanisms	For all double-wide and greater-length keys
	Cable length	7 ft 2.2 m
	Microsoft PC 99 - 2001	Mechanically compliant
	Acoustics	43-dBA maximum sound pressure level
Environmental	Operating temperature	50° to 122° F 10° to 50° C

Technical Specifications - Input Devices

	Non-operating temperature	-4° to 149° F -20° to 65° C
	Operating humidity	10% to 95% (non-condensing at ambient)
	Non-operating humidity	0% to 95% (non-condensing at ambient)
	Operating shock	40 g, six surfaces
	Non-operating shock	80 g, six surfaces
	Operating vibration	2-g peak acceleration
	Non-operating vibration	4-g peak acceleration
	Drop (out of box)	26 in (66 cm) on carpet, six-drop sequence
	Drop (in box)	42 in (107 cm) on concrete, 16-drop sequence
Approvals	UL, cUL, FCC, CE, TUV GS, VCCI, BSMI, C-Tick, KCC, USB-IF, WHQL, EN/IEC 60601-1, IP66/NEMA4X	
Ergonomic compliance	ANSI HFS 100, ISO 9241-4, and	TUVGS

HP Smart Card CCID Keyboard

	Keys	104, 105, 106, 107, 109 layout (depending upon country
	Form factor	USB basic smart card keyboard
Physical Characteristics	Colors	Carbonite/Silver
riiysical cilalacteristics	Dimensions	18.2 x 6.3 x 1.3 in
	(H x W x D)	46.3 x 16.1 x 3.3 cm
	Weight	2 lb 0.9 kg minimum
	Operating voltage	+ 5VDC ± 5%
	Power consumption	100-mA maximum (with four LEDs ON)
Electrical	System interface	USB Type A plug connector
	ESD	CE level 4, 15-kV air discharge
	EMI - RFI	Conforms to FCC rules for a Class B computing device
	Microsoft PC 99 - 2001	Functionally compliant
	Languages	30+ available
	Keycaps	Standard design
	Switch actuation	55 g nominal peak force with tactile feedback
	Switch life	20 million keystrokes (using Hasco modified tester)
Mechanical	Switch type	Contamination-resistant membrane
	Key-leveling mechanisms	For all double-wide and greater-length keys
	Cable length	6 ft 1.8 m
	Microsoft PC 99 - 2001	Mechanically compliant
	Acoustics	43-dBA maximum sound pressure level
	Operating temperature	50° to 122° F 10° to 50° C
	Non-operating temperature	-22° to 140° F -30° to 60° C

Technical Specifications - Input Devices

•	•			
	Operating humidity	10% to 90% (non-condensing	at ambient)	
	Non-operating humidity	20% to 80% (non-condensing at ambient)		
Environmental	Operating shock	40 g, six surfaces		
	Non-operating shock	80 g, six surfaces		
	Operating vibration	2-g peak acceleration		
	Non-operating vibration	4-g peak acceleration		
	Drop	26 in (66 cm) on carpet, six-dr	op sequence	
	(out of box)			
	Drop (in box)	42 in (107 cm) on concrete, 16	i-drop sequence	
	Support	All ISO 7816 smart cards		
	Interface	Reads from and writes to all IS microprocessor smart cards (1	-	
	Chipset	SCM STCIII		
	Standard APIs supported	PC/SC, EMV2000, CT-API		
		USB Port		
	Power	Short circuit detection (protec	ts smart card and reader)	
	i ouci	Power supply compliant with ISO7816 and EMV (5V, 60 mA)		
SmartCard Function		Supports 3-V and 5-V cards		
Sindi (Cara i difetion	Power consumption	100-mA maximum draw		
	Communication	From card	9600 bps to 330,000 bps	
		From computer	12 Mbps (USB transfer speed)	
	Landing mechanism	Contact device	Friction contact	
		Card insertions rating	Up to 100,000 insertion cycles	
	Interface modes	CCID protocol		
	Reader performance interface			
	Electro-magnetic standards	Europe USA	2004/108/EC USAFCC part 15	
Approvals	CE-Mark III CSA ECC CE Mark	, TUV, TUV GS, VCCI, BSMI, C-Tick	•	
Ergonomic Compliance	ISO 9241-4, TUVGS	, ,		
3	HP	HP ProtectTools Smart Card		
	American Express	Amex Blue		
		Cryptoflex 8K		
	Axalto (Schlumberger)	Cryptoflex 16K Cryptoflex 32K Cryptoflex 32K e-gate Cyberflex Access 64K Cyberflex Access 32K Cyberflex 32K e-gate Cyberflex 64K Cyberflex Palmera Payflex-S Payflex 1K Payflex 2K Payflex 2K Payflex 4K Payflex 8K Prismera US DoD CAC PrimeFlex Store 8K PrimeFlex Store 2K		

Technical Specifications - Input Devices

	Cardlogix	CLXSU004KK4 CLXSU008KK5
	Safenet, Inc.	Model 300 Model 330
	De-La Rue	VisaCash
	Gemplus	Gem Expresso GKK32K Gemclub Memo GemClub Micro GemXplore GemSafe
Smart Card Compatibility	Infineon	SLE66C322P SLE4406 SLE4406E SLE4406E SE SLE4418 SLE4428 SLE4432 SLE4436E SLE4442 SLE5536
	SafLink (Litronic)	Forte
	Shart	Java Card
	Oberthur	CosmopollIC v4 CosmopollIC v4.1 Cosmo ID-One GalatIIC v2.1 US DoD CAC
	Memory Cards	
	Atmel	AT24C01ASC AT24C02SC AT24C04SC AT24C08SC AT24C16SC AT24C32SC AT24C64SC AT24C128SC AT24C128SC AT24C512SC AT24C512SC AT88SC153 AT88SC1608
	ISSI	IS23SC4418
	ST	IS23SC4428 14C02
	21	SLE4406
	Telefonkarte	SLE4406 SLE4436 SLE5536
	XICOR	X24026

HP PS/2 Optical Mouse

 Dimensions
 1.56 x 2.44 x 4.61 in

 (H x L x W)
 3.95 x 6.21 x 11.7 cm

Technical Specifications - Input Devices

Weight	4.44 oz 126 g	
	Operating temperature	-32° to 104°F 0° to 40° C
	Non-operating temperature	-4° to 140°F -20° to 60° C
	Operating humidity	10% to 90% (non condensing at ambient)
Environmental	Non-operating humidity	10% to 90% (non condensing at ambient)
	Operating shock	40 g, 6 surfaces
	Non-operating shock	80 g, 6 surfaces
	Operating vibration	2 g peak acceleration
	Non-operating vibration	4 g peak acceleration
	Drop (out of box)	80 cm height onto asphalt tile over concrete or equivalent, 5-drop in 5 direction except the cable face
	Operating voltage	5 VDC ± 10%
	Power consumption	100mA
Electrical	System consumption	PS/2 mini-din connector
Liettricat	ESD	CE level 4, 15 kV air discharge
	EMI-RFI	Conforms to FCC rules for a Class B computing device
	Microsoft PC99 - 2001	Functionally compliant
	Resolution	400 ± 20% DPI
	Tracking speed	10 in/s (25.4 cm/s) maximum
	Acceleration	100 in/s/s (2.54 m/s/s)
	Switch actuation	61 g nominal peak force
Mechanical	Switch life	3,000,000 operations (using Hasco modified tester)
	Switch type	Low force micro-switches
	Tracking mechanism life	155 mi (250 km) at average speed of 10 in/s
	Cable length	6 ft (1.8 m)
	Microsoft PC99 - 2001	Mechanically compliant
	Width	8 mm
	Diameter	1.01 in (25.6 mm)
	Maximum rotation speed	48 rats/sec
Scroll wheel	Switch type	Light force micro-switch
	Switch life	1 million operations
	Mechanical life	Minimum 200,000 revolutions

Technical Specifications - Input Devices

Regulatory approvalsCompliantUL, CSA, FCC, CE Mark, TUV, TUV GS, VCCI, BSMI, C-Tick, MIC

HP USB Optical Mouse

Dimensions (H x L x W)	1.5 x 4.5 x 2.5 in 3.8 x 11.6 x 6.3 cm
Weight	0.27 lb 0.12 kg
Cable length	72.8 in 185 cm
System requirements	Microsoft Windows 95, 98, 2000, Me, XP and Vista Available USB port

HP USB Laser Mouse

Scroll Wheel	24	
Maximum Rotation Speed	48 rats/sec	
Switch Type	wheel	
Switch Life	Button – 3,000,000 Wheel – 1,000,000 times Tilt switch – 500,000 times	
Environmental	Operating Temperature	32° to 104° F 0° to 40° C
	Non-operating Temperature	-4° to 140° F -20° to 60° C
	Operating Humidity	10% to 90% (non-condensing at ambient)
	Non-operating Humidity	20% to 80% (non-condensing at ambient)
	Operating Shock	40 g, six surfaces
	Non-operating Shock	80 g, six surfaces
	Operating Vibration	2-g peak acceleration
	Non-operating Vibration	4-g peak acceleration
Electrical	Operating Voltage	+ 5VDC ± 5%
	Power Consumption	
	MTBF	> 150,000 hrs
	ESD	IEC-61000-4-2 criteria B, Contact discharge: +/- 4kV, Air discharge: +/- 8kV
	EMI-RFI	FCC Class B
	PC98	PC 99 Compliant
Mechanical	Resolution	800dpi

Regulatory Approvals

Technical Specifications - Input Devices

Tracking Speed	25 cm/sec	
Acceleration	0.5mm	
Switch Actuation	0.6N (60gf)	
Switch Life	Button – 3,000,000 Wheel – 1,000,000 times Tilt switch – 500,000 times	
Cable Length	1850mm	
PC98-99	PC99 compliant	
TUV/GS: EN 60950-1, EN 608	UL60950-1, UL 94, UL 746 (A-E), UL 796 TUV/GS: EN 60950-1, EN 60825-1 FCC Class B, UL 1950, cUL, TUV GS, CE, C-tick, VCCI, BSMI, RRL	

Technical Specifications - Optical Storage

HP Blu-ray Writer Drive

HP Blu-lay willer blive			
AMO Part Number	AR482AA		
Height	5.25-inch, half-height, tray-load		
Orientation	Either horizontal or vertical		
Interface type	SATA		
Disc capacity	50 GB DL or 25 GB standard		
Dimensions (W × H × D)	5.9 x 1.7 x 7.5 in 15.0 x 4.4 x 19.0 cm		
Weight (max)	2.0 lb 907g		
	DVD-ROM	8.5GB DL or 4.7GB standard	
	Blu-ray	50GB DL or 25GB standard	
	Full Stroke DVD	< 250 ms (seek)	
	Full Stroke CD< 210 ms (seek)		
	Blu-ray		
		(Time to drive ready from tray	loading)
		BD-ROM (SL/DL)	25S / 28S
Disc Capacity		BD-R (SL/DL)	25S / 28S
		BD-RE (SL/DL)	25S / 28S
		DVD-ROM (SL/DL)	18S / 18S
	Startup Time	DVD-R (SL/DL)	25S / 25S
		DVD-RW	25S
		DVD+R (SL/DL)	25S / 25S
		DVD+RW	25S
		DVD-RAM	45S
		CD-ROM	15S
		CD-ROM up to 40X	
	CD-ROM Read	CD-RW up to 40X	
		8x CAV	
		DVD-RAM up to 5X	
		DVD+RW up to 10X	
		DVD-RW up to 10X	
		DVD+R DL up to 8X	
	DVD-ROM Read	DVD-R DL up to 8X	
Maximum Data Transfer Rates		DVD-ROM up to 16X	
		DVD-ROM DL up to 8X	
		DVD+R up to 12X	
		DVD-R up to 12X	
		BD-ROM up to 6X	
		BD-ROM DL up to 4.8X	
	Blu-ray	BD-R up to 6X	
		BD-R DL up to 4.8X	
		BD-R up to 6X	
		BD-RE SL/DL up to 4.8X	

Technical Specifications - Optical Storage

Power	Source	SATA DC power receptacle
	DC Power Requirement	5 VDC ± 5%-100 mV ripple p-p 12 VDC ± 5%-200 mV ripple p-p
	DC Current	5 VDC -1000 mA typical, 1600 mA maximum 12 VDC -600 mA typical, 1400 mA maximum
	Temperature (operating)	41° to 122° F (5° to 50° C)
Environmental (all conditions	Relative Humidity (operating)	10% to 90%
non-condensing)	Maximum Wet Bulb Temperature (operating)	86° F (30° C)

HP SuperMulti Drive

- AMO Part Number	AR630AT		
Height	5.25-inch, half-height, tray-load		
Orientation	Either horizontal or vertical		
Interface type	Serial ATA		
Dimensions (W \times H \times D)	5.9 x 1.7 x 8.0 in (15.0 x 4.4 x 20.3 cm)		
Weight (max)	2.6 lb (1.2 kg)		
	CD Media Read Access	Random	< 120 ms typical
	CD Media Redu Alless	Full Stroke	< 200 ms typical
	DVD Media Read Access	Random	< 130 ms typical
		Full Stroke	< 240 ms typical
		CD-ROM, CD-R Read	Up to 6000 KB/s (40X)
		CD-RW Read	Up to 4800 KB/s (32X)
		Digital/Analog Audio Playback	Up to 2400 KB/s (16X)
	CD Media Read Transfer	Digital Audio Extraction (CD-ROM, CD-R)	Up to 6000 KB/s (40X)
		Digital Audio Extraction (CD-RW)	Up to 4800 KB/s (32X)
		Video CD Playback	Up to 2400 KB/s (16X)
		DVD-ROM SL Read	Up to 21600 KB/s (16X)
		DVD-ROM DL Read	Up to 10800 KB/s (8X)
		DVD Video Playback	Up to 10800 KB/s (8X)
		DVD Video SL (other than playback)	Up to 21600 KB/s (16X)
	DVD Media Read Transfer	DVD Video DL (other than playback)	Up to 10800 KB/s (8X)
		DVD-R	Up to 21600 KB/s (16X)
Performance		DVD+R	Up to 21600 KB/s (16X)
		DVD-RW	Up to 10800 KB/s (8X)
		DVD-R DL	Up to 10800 KB/s (8X)
		DVD+RW	Up to 10800 KB/s (8X)

Technical Specifications - Optical Storage

	CD Media Write Transfer DVD Media Write Transfer	CD-R Write CD-RW CD-RW (High speed) CD-RW (Ultra speed) CD-RW (Ultra speed+) DVD+R DVD+R DL (v1.2) DVD+R DL (v1.2) DVD+RW (Volume 2 v1.0) DVD+RW (Volume 2 v1.0) DVD+RW (Volume 1 v1.3) DVD-R (v2.1 rev. 6.0) DVD-R (v2.1 rev. 6.0) DVD-R (v2.1 rev. 4.0) DVD-R DL (v3.0 rev. 5.0) DVD-R DL (v3.0 rev. 5.0) DVD-RW (v1.2 rev. 3.0) DVD-RW (v1.2 rev. 3.0) DVD-RAM (v2.2 rev. 5.0)	Up to 6000 KB/s (40X) 600 KB/s (4X) 1500 KB/s (10X) Up to 3600 KB/s (24X) Up to 4800 KB/s (24X) Up to 21600 KB/s (32X) Up to 16200 KB/s (12X) Up to 16200 KB/s (8X) Up to 10800 KB/s (8X) Up to 5400 KB/s (4X) Up to 21600 KB/s (12X) Up to 10800 KB/s (8X) Up to 10800 KB/s (8X) Up to 10800 KB/s (8X) Up to 10800 KB/s (8X) B100 KB/s (6X) Up to 5400 KB/s (4X) Up to 16200 KB/s (12X) Up to 16200 KB/s (12X) Up to 16200 KB/s (12X)
	Media	Read	Write
	CD-ROM	Yes	No
	CD-R	Yes	No
	CD-RW	Yes	No
	DVD-ROM	Yes	No
Madia Compatibility	DVD-ROM DL	Yes	No
Media Compatibility	DVD-RAM	Yes	No
	DVD+R	Yes	No
	DVD+R DL	Yes	No
	DVD+RW DVD-R	Yes	No
		Yes	No
	DVD-RW DVD-R DL	Yes Yes	No No
	Source	SATA DC power receptacle	NU
	Jource	5 VDC ± 5%	100 mV ripple p-p
	DC Power Requirement	12 VDC ± 5%	200 mV ripple p-p
Power Supply		5 VDC	<1000 mA (typical) 1600 mA (max.)
	DC Current	12 VDC	1200 mA (typical) 2000 mA (max.)
		Total Drive Power (Standby Mode)	< 2.5W
Rear Panel	SATA Power Connector, 15-pin SATA Data Connector, 7-pin Markings to identify each conne		
	Temperature	41° to 122° F	
	(operating)	(5° to 50° C)	
Environmental conditions (all	Temperature (storage)	–22° F to 140° F (–30° C to 60° C)	
conditions	Relative Humidity	10% to 90%	

Technical Specifications - Optical Storage

Maximum Wet Bulb Temperature86° F (30° C)

Altitude	0 to 10,171 ft.
Allitude	(0 to 3,100 meters)

HP DVD-ROM Drive

AMO Part Number	AR629AA		
Height	5.25-inch, half-height, tray-loa	d	
Orientation	Either horizontal or vertical		
Interface type	Serial ATA		
Dimensions (W x H x D)	5.9 x 1.7 x 8.0 in (15.0 x 4.4 x 20.3 cm)		
Weight (max)	2.6 lb (1.2 kg)		
	CD Media Read Access	Random Full Stroke	< 120 ms typical < 200 ms typical
		Random	< 130 ms typical
	DVD Media Read Access	Full Stroke	< 240 ms typical
		CD-ROM, CD-R Read	Up to 6000 KB/s (40X)
		CD-RW Read	Up to 4800 KB/s (32X)
		Digital/Analog Audio Playback	Up to 2400 KB/s (16X)
	CD Media Read Transfer	Digital Audio Extraction (CD-ROM, CD-R)	Up to 6000 KB/s (40X)
		Digital Audio Extraction (CD-RW)	Up to 4800 KB/s (32X)
Performance		Video CD Playback	Up to 2400 KB/s (16X)
		DVD-ROM SL Read	Up to 21600 KB/s (16X)
		DVD-ROM DL Read	Up to 10800 KB/s (8X)
		DVD Video Playback	Up to 10800 KB/s (8X)
		DVD Video SL (other than playback)	Up to 21600 KB/s (16X)
	DVD Media Read Transfer	DVD Video DL (other than playback)	Up to 10800 KB/s (8X)
		DVD-R	Up to 21600 KB/s (16X)
		DVD+R	Up to 21600 KB/s (16X)
		DVD-RW	Up to 10800 KB/s (8X)
		DVD-R DL	Up to 10800 KB/s (8X)
		DVD+RW	Up to 10800 KB/s (8X)
	Media	Read	Write
	CD-ROM	Yes	No
	CD-R	Yes	No
	CD-RW	Yes	No
	DVD-ROM	Yes	No
Madia Compatibility	DVD-ROM DL	Yes	No
Media Compatibility	DVD-RAM	Yes	No
	DVD+R	Yes	No
	DVD+R DL	Yes	No
	DVD+RW	Yes	No

Technical Specifications - Optical Storage

		1 5		
		DVD-R	Yes	No
		DVD-RW	Yes	No
		DVD-R DL	Yes	No
		Source	SATA DC power receptacle	
		DC Power Requirement	5 VDC ± 5%	100 mV ripple p-p
		De Fower Requirement	12 VDC ± 5%	200 mV ripple p-p
	Power Supply		5 VDC	<1000 mA (typical) 1600 mA (max.)
		DC Current	12 VDC	1200 mA (typical) 2000 mA (max.)
			Total Drive Power (Standby Mode)	< 2.5W
	Rear Panel	SATA Power Connector, 15-pin SATA Data Connector, 7-pin Markings to identify each conne	ctor	
		Temperature (operating)	41° to 122° F (5° to 50° C)	
	Environmental conditions (all	Temperature (storage)	–22° F to 140° F (–30° C to 60° C)	
conditions non-condensing)	Relative Humidity	10% to 90%		
	non condensing,	Maximum Wet Bulb Temperature86° F (30° C)		
		Altitude	0 to 10,171 ft. (0 to 3,100 meters)	

HP Slim SuperMulti Drive

AMO Part Number	VP034AA		
Height	12.7mm height		
Orientation	Either horizontal or vertical		
Interface type	SATA/ATAPI		
Disc recording capacity	Up to 8.5 GB DL or 4.7 GB standa	ard	
Dimensions (W x H x D)	5.0 x 0.5 x 5.0 in (128 x 13.6 x 1	29 mm)	
Weight (max)	0.42 lb (190 g)		
Write speeds	DVD-RAM	Up to 5X	
	DVD-R DL	Up to 4X	
	DVD+R	Up to 8X	
	DVD+RW	Up to 4X	
	DVD+R DL	Up to 4X	
	DVD-R Up to		
	DVD-RW	Up to 6X	
	CD-R Up to 242		
	CD-RW Up to 16X		
Read speeds	DVD-RAM	Up to 5X	

Technical Specifications - Optical Storage

	DVD-RW, DVD+RW	Up to 8X
	DVD-R DL, DVD+R DL	Up to 6X
	DVD+R, DVD-R	Up to 8X
	DVD-ROM DL, DVD-ROM	Up to 8X
	CD-ROM, CD-R	Up to 24X
	CD-RW	Up to 24X
Access time	Random	DVD: < 140 ms (typical), CD: < 125 ms (typical)
(typical reads, including settling)	Full Stroke	DVD: < 250 ms (seek), CD: < 210 ms (seek)
	Stop Time	< 4 seconds
	Cache Buffer	2 MB (minimum)
	Data Transfer Modes	ATA PIO mode 4 (16.7 MB/s); ATA Multi-word DMA mode 2 (16.7 MB/s); ATA UltraDMA Mode 3 (44.4 MB/s - default)
Power	Source	Four-pin, DC power receptacle
	DC Power Requirement	5 VDC ± 5%-100 mV ripple p-p
		12 VDC ± 5%-200 mV ripple p-p
	DC Current	5 VDC (< 1000 mA typical, 1600 mA maximum)
		12 VDC (< 600 mA typical, 1400 mA maximum)
	Total Drive Power (standby mode)	< 2.5 Watt
Audio output	Line-Out	0.7 VRMS
	Signal-to-Noise Ratio	74 dB
	Channel Separation	65 dB
Environmental conditions	Temperature	41° to 122° F (5° to 50° C)
(operating - non-condensing)	Relative Humidity	10% to 90%
	Maximum Wet Bulb Temperature	86° F (30° C)

Technical Specifications - Optical Storage

HP Slim DVD-ROM Drive			
AMO Part Number	VP033AA		
Height	12.7mm		
Orientation	Either horizontal or vertical		
Interface type	SATA/ATAPI		
Dimensions (W \times H \times D)	5.0 x 0.5 x 5.0 in (128 x 13.6 x 1	129 mm)	
Weight (max)	0.42 lb (190 g)		
Read speeds	DVD+R/-R/+RW/ -RW/+R DL /-R DL	Up to 4X	
	DVD-ROM	Up to 8X	
	CD-ROM, CD-R	Up to 24X	
	CD-RW	Up to 24X	
Access time	Random DVD	DVD: < 140 ms (typical), CD: < 125 ms (typical)	
(typical reads, including settling)	Random CD	DVD: < 250 ms (seek), CD: < 210 ms (seek)	
-	Data Transfer Modes	ATA PIO mode 4 (16.7 MB/s); ATA Multi-word DMA mode 2 (16.7 MB/s)	
Power	Source	Four-pin, DC power receptacle	
	DC Power Requirement	5 VDC ± 5%-100 mV ripple p-p	
	DC Current	5 VDC - <1000 mA typical, < 1600 mA maximum	
	Total Drive Power (standby mode)	< 2.5 Watt	
Audio output	Line-Out	0.7 VRMS	
	Signal-to-Noise Ratio	74 dB	
	Channel Separation	65 dB	
Environmental (all conditions	Temperature	41° to 122° F (5° to 50° C)	
non-condensing)	Relative Humidity	5% to 85%	
	Maximum Wet Bulb Temperature (operating)	86° F (30° C)	

Technical Specifications - Removable Storage

HP 22-n-1 Media Card Reader plus 1394 Media Card Reader

	USB 2.0 High-speed interface		
USB Interface	Note: Requires the USB cable to be connected to the internal USB 2.0 port or a USB 2.0 PCI card.		
1394 Interface	Two IEEE-1394a external ports; 1 IEEE-1394a internal port (connects to the pass through cable on the media card reader)		
	Supports hardware ECC (Error Correction Code) function		
	Supports hardware CRC (Cyclic Redundancy Check) function		
	Supports MS 4-bit parallel transfer mode		
	Supports MS-PRO 4-bit parallel transfer mode		
Advance protocol support	Supports MS PRO-HG Duo 4-bit parallel transfer mode		
	Supports SD 4-bit parallel transfer mode		
	Supports high-speed 50Mhz SD 4-bit card (version 2.0)		
	Supports high-speed 52Mhz MultiMediaCard 8-bit card (version 4.2)		
	Supports CF v4.0 with PIO mode 6 and Ultra DMA mode		
	CompactFlash Type I		
	CompactFlash Type II		
	Microdrive		
	MultiMediaCard		
	Reduced Size MultiMediaCard (RS MultiMediaCard)		
	MultiMediaCard 4.2 (MultiMediaCard Plus, including MultiMediaCard Plus HC)		
	Reduced Size MultiMediaCard 4.2 (MultiMediaCard Mobile, including MultiMediaCard Mobile HC)		
	Secure Digital Card (SD)		
	Secure Digital High Capacity (SDHC)		
	miniSD		
Supported media type	miniSD High Capacity		
Supported media type	Micro SD (T-Flash)		
	Micro SD HC		
	Memory Stick		
	Memory Stick Select		
	Memory Stick Duo (MS Duo)		
	Memory Stick PRO (MS PRO)		
	Memory Stick PRO Duo (MS PRO Duo)		
	Memory Stick PRO-HG Duo		
	MagicGate Memory Stick (MG)		
	MagicGate Memory Stick Duo		

Technical Specifications - Removable Storage

	Picture Card		
Supported media type with	Memory Stick Micro (M2)		
card adapter	MultiMediaCard Micro		
Environmental	Operational Environmental Extremes	Test Parameters/Conditions - Power applied, unit operating on system ±5% nominal supply voltage. 10°C 10% R.H. = 24 hours 10°C 90% R.H. = 24 hours 20°C 90% R.H. = 24 hours 30°C 90% R.H. = 24 hours 40°C 90% R.H. = 24 hours 50°C 90% R.H. = 24 hours 50°C 10% R.H. = 24 hours	
	Storage Environmental Extremes	Test Parameters/Conditions 140°F (60°C) @ 80% R.H. for 96 hours -22°F (-30°C) @ 20% R.H. for 48 hours No power applied Delta °C < 1.0°C/min Delta % R.H. < 1.5% R.H./min	
	USB-IF, WHQL, Compliant with	USB Mass Storage Class Bulk only Transport Specification Rev. 1.0	
Approvals	Compliant Intel Front Panel I/C) Connectivity Design Guide V. 1.3	
	FCC, CE, BSMI, C-Tick, VCCI, MIC, cUL, TUV-T		

Technical Specifications - Environmental Data

Eco-Label Certifications & This product has received or is in the process of being certified to the following approvals and may be labeled with one or more of these marks:

- US ENERGY STAR ®
- IT ECO declaration
- EPEAT Gold where HP registers commercial desktop products. See http://www.epeat.net for registration status in your country

Ultra-Slim Desktop			
Energy Consumption (typically configured)	115 VAC	230 VAC	100 VAC
Normal Operation	26.96 W	27.61 W	27.12 W
Sleep (Energy Star low power mode)	3.585 W	3.63 W	3.582 W
Off	1.361 W	1.411 W	1.359 W
Heat Dissipation*	115 VAC	230 VAC	100 VAC
Normal Operation	92 BTU/hr	94 BTU/hr	93 BTU/hr
Sleep	12 BTU/hr	12 BTU/hr	12 BTU/hr
Off	5 BTU/hr	5 BTU/hr	5 BTU/hr
(typically configured) Normal Operation Sleep (Energy Star low power mode) Off Heat Dissipation* Normal Operation Sleep Off	26.96 W 3.585 W 1.361 W 115 VAC 92 BTU/hr 12 BTU/hr	27.61 W 3.63 W 1.411 W 230 VAC 94 BTU/hr 12 BTU/hr 5 BTU/hr	27.12 W 3.582 W 1.359 W 100 VAC 93 BTU/hr 12 BTU/hr

* Heat dissipation is calculated based on the measured watts, assuming the service level is attained for one hour.

Declared Noise Emissions

(in accordance with ISO 7779 and ISO 9296)

	Sound Power	Sound Pressure
System Fan Off	(LWAd, bels)	(LpAm, decibels)
Idle	3.8	28
Fixed Disk	3.8	28
(random writes)		

Batteries

This battery(s) in this product comply with EU Directive 2006/66/EC

Batteries used in the product do not contain:

- Mercury greater the 5ppm by weight
- Cadmium greater than 10ppm by weight

Battery size: CR2032 (coin cell) Battery type: Lithium

Additional Information

- This product is in compliance with the Restrictions of Hazardous Substances (RoHS) directive 2002/95/EC.
- This HP product is designed to comply with the Waste Electrical and Electronic Equipment (WEEE) Directive – 2002/96/EC.
- This product is in compliance with California Proposition 65 (State of California; Safe Drinking Water and Toxic Enforcement Act of 1986).
- This product is in compliance with the IEEE 1680 (EPEAT) standard at the Gold level, see: www.epeat.net
- Plastics parts weighing over 25 grams used in the product are marked per ISO 11469 and ISO1043.
- This product contains 0.40% post consumer recycled plastic (by wt.)
- This product is 92.3% recyclable when properly disposed of at end of life.

Packaging Materials

- External:
 - Corrugated –3637.5 g

Technical Specifications - Environmental Data

rechnicat Speenleat				
	• Internal:			
	 Polyethylene low density The corrugated packaging mate 	-	recurled content	
	 The corrugated packaging mate The corrugated packaging mate 			
Small Form Factor				
Energy Consumption (typically configured)	115 VAC	230 VAC	100 VAC	
Normal Operation	41.4254 W	40.8627 W	41.5632 W	
Sleep (Energy Star low power mode)	2.7652 W	2.9789 W	2.7294 W	
Off	1.3332 W	1.4949 W	1.3320 W	
Heat Dissipation*	115 VAC	230 VAC	100 VAC	
Normal Operation	142 BTU/hr	140 BTU/hr	142 BTU/hr	
Sleep	9 BTU/hr	10 BTU/hr	9 BTU/hr	
Off	5 BTU/hr	5 BTU/hr	5 BTU/hr	
	* Heat dissipation is calculated based hour.	on the measured watts, as	suming the service level is attained for one	
Declared Noise Emission				
(in accordance with ISO [•]	7779 and ISO 9296)			
System Fan Off	Sound Power (LWAd, bels)		Sound Pressure (LpAm, decibels)	
Idle	3.7		27	
Fixed Disk (random writes)	3.7		27	
Batteries	This battery(s) in this product comply	y with EU Directive 2006/6	56/EC	
	Batteries used in the product do not o	ontain:		
	• Mercury greater the 5ppm by v	veight		
	Cadmium greater than 10ppm	-		
	Battery size: CR2032 (coin cell) Battery type: Lithium			
Additional Information	 This product is in compliance w 2002/95/EC. 	ith the Restrictions of Haz	zardous Substances (RoHS) directive -	
		comply with the Waste El	ectrical and Electronic Equipment (WEEE)	
		•	55 (State of California; Safe Drinking Water	
			standard at the Gold where HP registers	
			for registration status in your country.	
		-	t are marked per ISO 11469 and ISO1043.	
	This product contains 0% postThis product is 86.2% recyclabl			
	Packaging Materials			
	• External:	_		
	 Corrugated Carton – 136 Corrugated – 343 g 	52 g		
	 Internal: 			

- EPE Expanded Polyethylene 198 g
- Polyethylene low density foam 39 q

Technical Specifications - Environmental Data

- The Corrugated Carton packaging material is made from 75% recycled content.
- The EPE Expanded Polyethylene packaging material is made from 100% recycled content.
- The Polyethylene low density foam packaging material is made from 100% recycled content.

Convertible Minitower			
Energy Consumption (typically configured)	115 VAC	230 VAC	100 VAC
Normal Operation	42.224 W	42.076 W	42.366 W
Sleep (Energy Star low power mode)	2.962 W	2.886 W	2.894 W
Off	0.646 W	0.802 W	0.652 W
Heat Dissipation*	115 VAC	230 VAC	100 VAC
Normal Operation	144 BTU/hr	144 BTU/hr	145 BTU/hr
Sleep	10 BTU/hr	10 BTU/hr	10 BTU/hr
Off	2 BTU/hr	3 BTU/hr	2 BTU/hr
Off	2 BTU/hr	3 BTU/hr	2 BTU/hr

* Heat dissipation is calculated based on the measured watts, assuming the service level is attained for one hour.

Declared Noise Emissions

(in accordance with ISO 7779 and ISO 9296)

System Fan Off	Sound Power (LWAd, bels)	Sound Pressure (LpAm, decibels)
Idle	3.8	28
Fixed Disk (random writes)	3.8	28

Batteries

This battery(s) in this product comply with EU Directive 2006/66/EC

Batteries used in the product do not contain:

- Mercury greater the 5ppm by weight
- Cadmium greater than 10ppm by weight

Battery size: CR2032 (coin cell) Battery type: Lithium

Additional Information

- This product is in compliance with the Restrictions of Hazardous Substances (RoHS) directive 2002/95/EC.
- This HP product is designed to comply with the Waste Electrical and Electronic Equipment (WEEE) Directive – 2002/96/EC.
- This product is in compliance with California Proposition 65 (State of California; Safe Drinking Water and Toxic Enforcement Act of 1986).
- This product is in compliance with the IEEE 1680 (EPEAT) standard at the Gold where HP registers commercial desktop products. See http://www.epeat.net for registration status in your country.
- Plastics parts weighing over 25 grams used in the product are marked per ISO 11469 and ISO1043.
- This product contains 0% post consumer recycled plastic (by wt.)
- This product is 91.7% recyclable when properly disposed of at end of life.

Packaging Materials

- External:
 - Corrugated 2550g
- Internal:
 - Polyethylene high density 160g
- The Corrugated packaging material is made from 38% recycled content.
- The Polyethylene high density packaging material is made from 100% recycled content.

All Models

Technical Specifications - Environmental Data

RoHS Compliance	Hewlett-Packard is committed to compliance with all applicable environmental laws and regulations, including the European Union Restriction of Hazardous Substances (RoHS) Directive. HP's goal is to exceed compliance obligations by meeting the requirements of the RoHS Directive on a worldwide basis. By July 1 2006, RoHS substances will be virtually eliminated (virtually = to levels below legal limits) for all HP electronic products subject to the RoHS Directive, except where it is widely recognized that there is no technically feasible alternative (as indicated by an exemption under the EU RoHS Directive).
Material Usage	This product does not contain any of the following substances in excess of regulatory limits (refer to the HP General Specification for the Environment at: http://www.hp.com/hpinfo/globalcitizenship/environment/supplychain/gen_specifications.html):
	 Asbestos Certain Azo Colorants Certain Brominated Flame Retardants – may not be used as flame retardants in plastics Cadmium Chlorinated Hydrocarbons Chlorinated Paraffins Formaldehyde Halogenated Diphenyl Methanes Lead carbonates and sulfates Lead and Lead compounds Mercuric Oxide Batteries Ozone Depleting Substances Polybrominated Biphenyl Ethers (PBBEs) Polybrominated Biphenyl Oxides (PBBOs) Polybrominated Biphenyl (PCB) Polychlorinated Terphenyls (PCT) Polychlorinated Terphenyls (PCT) Polyvinyl Chloride (PVC) – except for wires and cables, and certain retail packaging has been voluntarily removed from most applications. Radioactive Substances Tributyl Tin (TBT), Triphenyl Tin (TPT), Tributyl Tin Oxide (TBTO) Nickel finishes that release greater than 0.5 micro-grams/cm²/week, measured according to EN 1811:1998, are not used on any product surface designed to be frequently handled or touched by users.
Packaging	HP follows these guidelines to decrease the environmental impact of product packaging:
	 Eliminate the use of heavy metals such as lead, chromium, mercury and cadmium in packaging materials. Eliminate the use of ozone-depleting substances (ODS) in packaging materials. Design packaging materials for ease of disassembly. Maximize the use of post-consumer recycled content materials in packaging materials. Use readily recyclable packaging materials such as paper and corrugated materials. Reduce size and weight of packages to improve transportation fuel efficiency. Plastic packaging materials are marked according to ISO 11469 and DIN 6120 standards.
End-of-life Management and Recycling	Hewlett-Packard offers end-of-life HP product return and recycling programs in many geographic areas. To recycle your product, please go to: http://www.hp.com/go/reuse-recycle or contact your nearest HP sales office. Products returned to HP will be recycled, recovered or disposed of in a responsible manner.
	The EU WEEE directive (2002/95/EC) requires manufacturers to provide treatment information for each product type for use by treatment facilities. This information (product disassembly instructions) is poster on the Hewlett Packard web site at: http://www.hp.com/go/recyclers . These instructions may be used by recyclers and other WEEE treatment facilities as well as HP OEM customers who integrate and re-sell HP equipment.
Hewlett-Packard Corporate Environmental	For more information about HP's commitment to the environment: Global Citizenship Report
Information	http://www.hp.com/hpinfo/globalcitizenship/gcreport/index.html Eco-label certifications

http://www.hp.com/hpinfo/qlobalcitizenship/environment/productdesign/ecolabels.html

Technical Specifications - Environmental Data

ISO 14001 certificates:

http://www.hp.com/hpinfo/globalcitizenship/environment/operations/envmanagement.html

Copyright © 2011 Hewlett-Packard Development Company, L.P.

All rights reserved. Microsoft, Windows, Windows 7, and Windows Vista are registered trademarks or trademarks of Microsoft Corporation in the U.S. and/or other countries. Intel, Core 2 Quad, Core 2 Duo, Pentium and Celeron are registered trademarks or trademarks or trademarks of Intel Corporation in the U.S. and/or other countries. Bluetooth is a registered trademark of Bluetooth SIG, Inc., in the U.S. and other countries. All other product names mentioned herein may be trademarks of their respective companies.

The information contained herein is subject to change without notice and is provided "as is" without warranty of any kind. The warranties for HP products are set forth in the express limited warranty statements accompanying such products. Nothing herein should be construed as constituting an additional warranty. HP shall not be liable for technical or editorial errors or omissions contained herein.